



ENERGY AUDIT REPORT (Lighting Load) 2022-23



DADI INSTITUTE OF ENGINEERING & TECHNOLOGYNH-16, ANAKAPALLE

VISAKHAPATNAM-531002 ANDHRAPRADESH



Energy Audit Assessment Team

1	Dr Challa NarasimhamPrincipal, DIET	Audit Chairman	25/09/22
	Dr A S L K Gopalamma HOD-EEE,DIET	Member	Amo 25 laber
	Mr. Deleep Kumar J Assoc. Professor DIET	Energy Coordinator	Jol o Lafu
	Mr. K Sudhakar Asst. Professor DIET	Member	H Stadbatas
	Mr. J Shiva Asst. Professor DIET	Member	Tà house



CONTENTS

Sl. No.	Titles/Topics	Page No.
01	Introduction	3
02	Objectives	4
03	Benefits of Energy Audit Assessment	4
04	Steps of Energy Audit	5
05	Cost-effective Energy Conservation Ideas	5
06	Energy Audit Checklist	6
07	About DIET	6
08	Energy Efficiency	8
09	Energy Data	9
10	Photo gallery	23

1. INTRODUCTION:

An energy audit is an analysis of energy flows for energy conservation and to find energy losses. It is a process by a collection of detailed data related to energy usage and comparison of collected results.

An energy audit is a process by which we can reduce the amount of energy input to the system without a negative impact on the output. It must be the first step in commercial and industrial real estate to identify an opportunity to reduce the billing cost and waste of energy.

It measures various data like total connected load, power factor, load factor, and maximum demand. All the calculations result in the investment required in terms of the payback period.



2. OBJECTIVES:

The objective of an energy audit is to save energy by maintaining and improve human comfort and health. Energy audit creates opportunities to reduce the cost of energy by simply identifying the alternative source of energy or equipment. And make a priority of energy uses according to high to a low amount of cost-effective opportunities.

Save energy by developing modification and use of modern equipment, is the aim of an energy audit. The impact of energy audit may be a long-term impact on cost.

Conducting a routine energy audit ensures you're reducing your carbon footprint and continuing to be energy efficient by continuously employing new energy conservation improvements. Here's a quick

List of why an energy audit is important:

- An energy audit will identify energy-saving opportunities.
- It will help you understand your energy usage and ways to use energy better.
- An energy audit can identify safety concerns with electrical systems, wiring, and ventilation, thus making your home or business safer.
- It will increase a home's resale value.
- An energy audit will help you identify how to reduce carbon monoxide production in the home or business.

3. Benefits of Energy Audit Assessment:

As we have discussed, an energy audit is a process to find data and readings to identify energysaving opportunities with excess use of energy compared with set up standards.

It is a master tool of energy management to use energy efficiently. It is a method to find out the way by which we can reduce our power consumption.

An energy audit is a study of building, plant, or industry, to determine where the energy is wasting and where we can save energy.



Energy conservation is the main aim of an energy audit. And this is a need of any company to reduce the running cost.

The need for an energy audit is to reduce the usage of energy and cutting costs. Mainly it focuses to reduce the cost of electrical energy. And find different ways to cut the cost of electricity bills.

Energy conservation with no hazard effects on the environment and not effect on the output. Hence, the energy audit with saving energy without disturbing nature and human beings.

4. Steps of Energy Audit

The energy audit includes the following steps to analysis of plant;

- ✓ Collect past data of energy usage.
- ✓ Study of plant, industries, or building and their operational characteristic.
- ✓ Identification of opportunities to reduce energy uses and cost.
- ✓ To perform analysis of potential modification.
- ✓ Prepare a priority-wise list of modifications.
- ✓ Prepare an audit report to document the analysis process and results.

5. Cost-effective Energy Conservation Ideas

Energy can be saved by using advanced technology equipment with some human efforts. The list of some ideas to save energy is listed below;

- Use of LED lights instead of fluorescent lamps. It will reduce 70% of energy consumption from lighting.
- Install lighting sensors or smart lights, which can automatically turn ON and OFF.
- Use energy efficient equipment like Electric Motor, etc.
- Install photo sensors in public lighting like street lights.
- Use natural light, if possible. Keep in mind while planning new construction to place a window at a place. Hence you can use the sunlight during day time. And turn off lights if is not required.
- Turn OFF all equipment while leaving the area or hall. Make a banner to switch off lights while you leaving.

- Use energy-efficient fans (BLDC Fans) to reduce the energy. The consumption of BLDC fan is 28-35W while ordinary fan consumes 70-80W.
- Install a master switch outside of the room. Therefore, you can turn off all equipment in case you forgot to turn it off from inside.
- Use inverter AC to reduce energy consumption.
- Proper installation of window, curtain, glass film will reduce the use of lights and fans.

6. Energy Audit Checklist

Professional energy auditors and those who choose to audit their own homes will use an energy audit checklist. This checklist is a printed report detailing the various aspects of a home or business that need to be audited.

On your energy audit checklist, you will likely find the following categories:

- Lighting
- Electric motors
- Air leakage
- Insulation

7. ABOUT DIET:

Dadi Institute of Engineering and Technology is approved by A.I.C.T.E, accredited by NAAC and permanently affiliated to JNTUK-Kakinada. DIET received UGC 2(f) & 12 (b) inclusions. It is a premier educational institute founded by well-known Academician and Philanthropist Sri Dadi Veerabhadra Rao with an objective of providing qualitative education to the people of Visakhapatnam and its suburbs in the year 2006. Since inception the institution is strictly following the founder's perspective and it rose to one of the top preferred institutes in the north coastal districts of Andhra Pradesh for quality education. The highlighting feature of the institute is that, it is the only institute in the state to have highest number of professional bodies of National and International chapters, functioning effectively and helping student fraternity in their holistic development.

National Bodies like NRDC have inked MOA with DIET for Providing IP & Technology Commercialization Services-An agreement in the form of MOA was signed between National Research Development Corporation (NRDC), an Enterprise of Department of Scientific & Industrial Research, Ministry of Science & Technology, Govt. of India and Dadi Institute of Engineering and Technology.



The institute has produced about two thousand and five hundred engineers during last 14 years. Many of DIET alumni are placed across the globe in reputed multi -national companies and are doing a considerable service and playing their part in 'Nation Building'. The institute has provided individual cubicles to the staff in the staff rooms, waiting halls for girls, and spacious sheds for vehicle parking, mineral water plant for drinking water, a well-furnished canteen, and on campus health center with all emergency health equipment. It has its own fleet of buses to help students and faculty to commute from various parts of the city of Visakhapatnam and its suburbs. The management aims at academic excellence and has left no leaf un-turned to achieveit. DIET has always adopted itself to the changing needs of the technological world and improved its infra-structural facilities to provide the student community the best facilities to excel in the engineering and management programs.

Quality improvement has been the hallmark of the success saga of the institution and iscertified by ISO 9001:2008, ISO 14001:2004 & OHSAS 18001: 2007 certifications.

Institute is offering the following courses:

B. Tech (CSE, CSE (AI & ML, DS), ECE, EEE, CIVIL)

M. Tech (Power & Industrial Drives, Systems & Signal Processing, Computer Science & Engineering) MBA

Polytechnic (EEE, ECE, CIVIL)

DIET having Facilities:

Library and Digital Library Entrepreneur Development Cell Diet Literary & Cultural ClubNSS Students Activity CanterLaboratories Model Class Room Classrooms and Tutorial RoomsFaculty Cabins Students Service CentreMedical Centre Faculty Dinning HallCafeteria Conference Hall Girls Waiting Hall Transport Facility



8. Energy Efficiency

A. Solar energy system

The College having 2kwp solar energy system is using in main gate. The college also creating the awareness among the students on the Energy efficiency. The college is maintained the LED lighting in campus.



B. DG Set

The college having the Capacity of DG Set 125KVA. Every Organization will be equipped with a backup power or power generating devices in the absence of normal power supply.





9. Energy Data

CALCULATING POWER CONSUMPTION OF ALLTHE ELECTRICAL APPLIANCES AT GROUND FLOOR IN OUR COLLEGE

Students Details:

Batch/Year/Class/Sem: EEE, 2nd year, 1st semester

Student name :	Roll number:
Y. Sirisha	21U41A0209
M. Bhargavi	Lateral Entry

Number Of Electrical Appliances:

Total Appliances : 5

- 1. Ceiling Fan
- **2.** LED bulbs
- 3. Tube lights
- 4. Personal computers
- 5. Projectors

Load Calculation:

S.No	Floor	Room Number	Equipment	Quantity	Wattage (W)	Total Watt	KW	Total Units For 8 Hrs a day
1		Machine lab	Fans	11	80	880	0.88	7.04
			Tube lights	7	60	420	0.42	3.36
2	Ground floor	music club	Tube lights	4	60	240	0.24	1.92
			Fans	4	80	320	0.32	2.56
3		Polytechni c office	Tube lights	2	60	120	0.12	0.96



			Fans	3	80	240	0.24	1.92
			LED bulbs	0	0	0	0	0
4	Ground floor	Developme nt cell	Tube lights	2	60	120	0.12	0.96
			Fans	3	80	240	0.24	1.92
5	Ground floor	Lecture hall-1	Tube lights	4	60	240	0.24	1.92

Total Units Consumed: 87.36

CALCULATING POWER CONSUMPTION OF ALLTHE ELECTRICAL APPLIANCES AT FIRST FLOOR IN OUR COLLEGE

Students Details:

Batch/Year/Class/Sem: EEE, 2nd year, 1st semester

Student name :	Roll number:
Y. Sirisha	21U41A0209
M. Bhargavi	Lateral Entry

Number Of Electrical Appliances:

Total Appliances : 5

- 1. Ceiling Fan
- **2.** LED bulbs
- 3. Tube lights
- 4. Personal computers
- 5. Projectors



Load Calculation:

	Floo r	Room	Equipment	Quantit y	Wattag e	Total powe rin watta ge	Kw/100 0	1kwh=1 unit
1	1	Faculty	Fans	6	80	480	0.48	3.84
•		Departme	Tubelights	2	60	120	0.12	0.96
		nt	Lampholder s	2	-	-	-	
2.	1	LIBRARY	FANS	14	80	1120	1.12	8.96
			TUBE	14	60	840	0.84	6.72
			LIGHTS	-	-	-	-	-
			LAMP	3	9	27	0.027	0.216
			HOLDER					
			LED BULBS					
3.	1	FACULTY	FANS	2	80	160	0.16	1.28
			TUBELIG HT S	1	60	60	0.06	0.48
4.	1	LH9	FANS	6	80	480	0.48	3.84
			TUBELIG HT S	2	60	120	0.12	0.96
5.	1	DEPT	FANS	11	80	880	088	7.04
			TUBELIG HT S	7	60	420	0.42	3.36
6.	1	DEPT	FANS	1	80	80	0.08	0.64
			TUBELIG HT S	1	60	60	0.06	0.48
7.	1	LH5	FANS	6	80	480	0.48	3.84
			TUBELIG HTS LEDBULB S	2 1	60 9	120 9		0.96 0.072



CALCULATING POWER CONSUMPTION OF ALLTHE ELECTRICAL APPLIANCES AT SECOND FLOOR IN OUR COLLEGE

Students Details:

Batch/Year/Class/Sem: EEE, 2nd year, 1st semester

Student name :	Roll number:
KBala	21U41A0203
p. Yashwanth	21U41A0206
K. Siddardha reddy	21U41A0207

Number Of Electrical Appliances:

Total Appliances : 5

- 1. Ceiling Fan
- **2.** LED bulbs
- 3. Tube lights
- 4. Personal computers
- 5. Projectors

Load Calculation:

SNO	FLOO	ROOM	EQUIPMEN	QUANTIT	WATTAG	ΤΟΤΑ	KW	KW
	R	NUMBE	Т	Y	E(W)	L		UNI
		R				WATT		T 8
								HO
								URS
1	2nd	Lh 14	Fans	6	80	480	0.48	3.84
			Tube lights	2	60	120	0.12	0.94
			Projector	1	200	200	0.2	1.6
2	2nd	Lh 15	Tube lights	2	60	120	0.12	0.96
			Fans	6	80	480	0.48	3.84
			LED bulbs	1	9	9	0.009	0.07
3	2nd	Lh 16	Tube lights	3	60	180	0.18	1.44

STATE ENERGY	
	SAURE EMENNY

Date: 22nd Sep 2022

			Fans	6	80	480	0.48	3.84
			LED bulbs	2	9	18	0.018	0.14
			Projector	1	200	200	0.010	1.6
4	2nd	Lh 17	Tube lights	2	60	120	0.12	0.96
-	2110		Fans	6	80	480	0.12	3.04
			LED bulbs	2	9	18	0.018	0.14
			Projector	1	200	200	0.010	1.6
5	2nd	Lh 18	Tube lights	2	60	120	0.12	0.96
			Fans	6	80	480	0.48	3.84
			LED bulbs	2	9	18	0.018	0.14
			Projector	1	200	200	0.2	1.6
5	2nd	Lh 19	Tube lights	2	60	120	0.12	0.96
			Fans	5	80	400	0.4	3.2
7	2nd	Lh 20	Tube lights	2	60	120	0.12	0.96
			Fans	4	80	320	0.32	2.56
8	2nd	Lh 21	Tube lights	2	60	120	0.12	0.96
			Fans	6	80	480	0.48	3.84
			LED bulbs	1	9	9	0.009	0.07
)	2nd	Lh 22	Tube lights	2	60	120	0.12	0.96
			Fans	6	80	480	0.48	3.84
			LED bulbs	1	9	9	0.009	0.07
10	2nd	Computer lab-3	Tube lights	1	60	420	0.42	3.36
			Fans	8	80	640	0.64	5.12
			LED bulbs	1	9	9	0.009	0.07
			Projector	1	200	200	0.2	1.6
			Personal	61	200	12200	12.2	97.6
			computer					
11	2nd	Computer lab-4	Tube lights	6	60	360	0.36	2.88
			Fans	4	80	320	0.32	2.56
			Projector	1	200	200	0.2	1.6
			Personal computer	37	200	7400	7.4	59.2
12	2nd	Computer lab-5	Tube lights	8	60	480	0.48	3.84
			Fans	13	80	1040	1.04	8.32 13

			Ener	rgy Audit	Report	Date	: 22 nd Se	ep 202
			Projector	1	200	200	0.2	1.6
			Personal computer	60	200	12000	12	96
13	2nd	Computer lab-6	Tube lights	4	60	240	0.24	0.16
			Fans	6	80	480	0.48	3.84
			Projector	1	200	200	0.2	1.6
			PC	36	200	7200	7.2	57.6
14	2nd	HOD of CSE	Tube lights	1	60	60	0.06	0.48
			Fans	2	80	160	0.16	1.28
			PC	1	200	200	0.2	1.6
15	2nd	Dept. library of CSE	Tube lights	2	60	120	0.12	0.96
			Fans	2	80	160	0.16	1.28
			PC	1	200	200	0.2	1.6
16	2nd	Faculty dept.	Tube lights	5	60	400	0.4	3.2
			Fans	7	80	560	0.56	4.48
17	2nd	E-resource centre	Tube lights	7	60	420	0.42	3.36
			Fans	12	80	960	0.96	7.68
			PC	16	200	3200	3.2	25.6
18	2nd	Corridor	LED bulbs	32	60	1920	1.92	15.3

Total Units Consumed: 460.72



CALCULATING POWER CONSUMPTION OF ALLTHE ELECTRICAL APPLIANCES AT THIRD FLOOR IN OUR COLLEGE

Students Details:

Batch/Year/Class/Sem: EEE, 2nd year, 1st semester

Student name : Roll number: B.SRAVANI KUMARI 21u41a0202 B.CHANDU 20u41a0201 K.V.K.VASANTHA CHARI LE

Number Of Electrical Appliances:

Total Appliances : 5

- 1. Ceiling Fan
- **2.** LED bulbs
- 3. Tube lights
- 4. Personal computers
- 5. Projectors

Load Calculation:

SNO	FLOO	ROOM	EQUIPMEN	QUANTIT	WATTAG	TOTA	KW	KW
	R	NUMBE	Т	Y	E(W)	L		UNI
		R				WATT		T 8
								HO
								URS
1	3rd	Lh 24	Fans	8	80	840	0.64	5.12
			Tube lights	4	60	240	0.24	0.192
			LED	2	9	18	0.018	0.144
2	3rd	Lh 25	Tube lights	2	60	120	0.12	0.96
			Fans	6	80	480	0.48	3.84
			LED bulbs	2	9	18	0.018	0.144
3	3rd	Lh 26	Tube lights	2	60	120	0.12	0.96
			Fans	6	80	480	0.48	3.84
			LED bulbs	2	9	18	0.018	0.14



Energy Audit Report

Date: 22nd Sep 2022

4	3rd	Lh 27	Tube lights	2	60	120	0.12	0.96
			Fans	6	80	480	0.48	3.04
			LED bulbs	2	9	18	0.018	0.14
			Projector	1	200	200	0.2	1.6
5	3rd	Lh 28	Tube lights	2	60	120	0.12	0.96
			Fans	6	80	480	0.48	3.84
			LED bulbs	2	9	18	0.018	0.14
6	3rd	Lh 29	Tube lights	2	60	120	0.12	0.96
			Fans	6	80	480	0.48	3.84
			LED	2	9	18	0.018	0.144
			projector	1	200	200	0.2	1.6
7	3rd	Lh 30	Tube lights	2	60	120	0.12	0.96
			Fans	6	80	480	0.48	3.84
			LED	2	90	18	0.018	0.144
8	3rd	Lh 31	Tube lights	2	60	120	0.12	0.96
			Fans	6	80	480	0.48	3.84
			LED bulbs	2	9	18	0.018	0.144
9	3rd	Lab 7	Tube lights	4	60	240	0.24	1.92
			Fans	9	80	720	0.72	5.76
			LED bulbs	4	9	36	0.036	0.288
			projector	1	200	200	0.2	1.6
			system	72	200	14.4	14.4	115.2
10	3rd	Computer lab-8	Tube lights	5	60	300	0.3	2.4
			Fans	4	80	320	0.32	2.56
			LED bulbs	4	9	36	0.036	0.288
			Projector	1	200	200	0.2	1.6
			Personal computer	36	200	7200	7.2	57.6
11	3rd	ECE(HOD)	Tube lights	1	60	60	0.32	0.48
			Fans	1	80	80	0.08	0.64
			system	1	200	200	0.2	1.6
12	3rd	ECE(DEP)	Tube lights	6	60	360	0.36	2.88
			Fans	11	80	880	0.88	7.04
13	3rd	AC &DC Lab	Tube lights	4	60	240	0.24	0.16

			Energy Audit Report				Date: 22 nd Sep 2022		
			Fans	6	80	480	0.48	3.84	
			Projector	1	200	200	0.2	1.6	
14	3rd	IC&DDC Lab	tube lights	2	60	120	0.12	0.96	
			fans	7	80	560	0.56	4.48	
			Projector	1	200	200	0.2	1.6	
15	3rd	EDC Lab	Tube lights	2	60	120	0.12	0.96	
			Fans	6	80	480	0.48	3.84	
			LED	4	9	36	0.036	0.288	
			Projector	1	200	200	0.2	1.6	
16	3rd	DEP.Librar y	Fans	2	80	160	.16	1.28	
			Lights	4	60	240	0.24	1.92	
17	3rd	Corridor	LED	32	200	6400	6.4	51.4	

Total Units Consumed: 460.72



CALCULATING POWER CONSUMPTION OF ALLTHE ELECTRICAL APPLIANCES AT FOURTH FLOOR IN OUR COLLEGE

Students Details:

Batch/Year/Class/Sem: EEE, 2nd year, 1st semester

Student name : Roll number: B.SRAVANI KUMARI 21u41a0202 B.CHANDU 20u41a0201 K.V.K.VASANTHA CHARI LE

Number Of Electrical Appliances:

Total Appliances : 5

- 1. Ceiling Fan
- **2.** LED bulbs
- 3. Tube lights
- 4. Personal computers
- 5. Projectors

Load Calculation:

	Floo r	Room Number	Equipment	Qua ntity	Wattage	Total power in wattag e	kw/1000	1kwh=1u nit
1	4	32	Fans Tubelight s projector	8 4 1	80 60 200	640 240 200	0.64 0.24 0.2	5.12 1.93 1.6

			Energ	gy Audit R	eport	I	Date: 22 nd Sep 2	2022
2.	4	36	FANS TUBE LIGHTS	4 2	80 60	320 120	0.32 0.12	2.56 0.96
3.	4	MBA	FANS TUBELIGHT SCC CAMERA	3 1 1	80 60 09	240 60 09	0.24 0.06 0.009	1.92 0.48 0.072
4.	4	40	FANS TUBELIGHT S	6 5	80 60	480 300	0.48 0.3	3.84 2.4
5.	4	35	FANS TUBELIGHT S	4 2	80 60	320 120	0.32 0.12	2.56 0.96
6.	4	34	FANS TUBELIGHT S	6 2	80 60	480 120	0.48 0.12	3.84 0.96
7.	4	33	FANS TUBELIG HTS	6 2	80 60	480 120	0.48 0.12	3.84 0.96
8.	4	32	FANS TUBELIGHT S PROJECTOR	6 2 1	80 60 9	480 120 09	0.48 0.12 0.009	3.84 0.96 0.072
9.	4	FACULTY	TUBELIGHT SFANS	7 15	60 80	420 1200	0.42 1.2	3.36 9.6

			Energ	gy Audit R	eport	Da	te: 22 nd Sep 2	022
10.	4	HOD	PERSONAL COMPUTE R	1	200	200	0.2	1.6
11.	4	PLACEMENT CELL	FANS TUBELIGHT SMODEM	2 2 2	80 60 10	160 120 20	0.16 0.12 0.02	1.28 0.96 0.16
12.	4	HOD:MBA	FANS TUBELIGHT SPERSONAL COMPUTER	3 2 1	80 60 200	240 120 200	0.24 0.12 0.2	1.92 0.96 1.6
13.	4	SEMINAR HALL	FANS TUBELIGHT S PROJECTOR	15 8 1	80 60 200	1200 480 200	1.2 0.48 0.2	9.6 3.84 1.6
14.	4	37	FANS TUBELIGHT S	6 4	80 60	480 240	0.48 0.24	3.84 1.92
15.	4	38	FANS TUBELIGHT S	6 4	80 60	480 240	0.48 0.24	3.84 1.92
16.	4	COMMUNICATION LAB	PERSONAL COMPUTER FANS TUBELIGHT S	115 14 11	200 80 60	23000 1120 660	23 1.12 0.66	184 8.96 5.28

			En	nergy Audit F	Report		Da	ate: 22 nd	Sep 202	2
17	4	IOT LAB	FANS TUBELIGH TS PERSONA L COMPUTE R	12 8 36	80 60 200	960 480 720		0.96 0.48 7.2	7.6 8 3.8 4 57. 6	

Total Units Consumed: 360.00

CALCULATING POWER CONSUMPTION OF ALLTHE ELECTRICAL APPLIANCES AT FIFTH FLOOR IN OUR COLLEGE

Students Details:

Batch/Year/Class/Sem: EEE, 2nd year, 1st semester

Student name : Roll number:

P. SOWMYA. 21U41A0205

 P. Purna ganesh.
 21U41A0208

 M. Kalyan.
 21U41A0204

Number Of Electrical Appliances:

Total Appliances : 5

- 1. Ceiling Fan
- 2. LED bulbs
- 3. Tube lights
- 4. Personal computers
- 5. Projectors



Load Calculation:

SI NO	Floor	Room	Equipme nt	Wattage	Total power in wattage	kw/1000	1kwh =1u nit
1	5	Drawin	*fan - 4	80	320	0.32	2.56
		ghall	* Tube light - 8 *Led bulb- 0	-	480	0.48	3.84
			*fan -12	80	960	0.96	7.68
2	5	Physics lab	*Tube light - 8 Led bulb- 0	60	480	0.48	3.84
3	5	Chemistr	Fan- 5	80	400	0.4	3.2
		y lab	Tube light - 10 Led Bulb- 0	60	600	0.6	4.8
		Electrical	Fan-7	80	560	0.56	4.48
4	5	circuits& simulatio n lab	Tube light- 6	60	360	0.36	2.88
			Led bulb -0				
5	5	LH-42	Fan-6	80	480	0.48	3.84
			Tube light-	60	240	0.24	1.92


		2	Ener	gy Audit R	leport		Da	te: 22 nd Sep	2022
			4						
			Led bulb-0						
6	5	LH-41	Fan-6 Tube	80	480	0	.48	3.84	
			light-3	60	180	0	.18	1.44	
			Led bulb	-	-		-	-	
			-0						
7	5		Fan-7	80	560	0	.56	4.48	
		Power electroni cs	Tube light- 6	60	360	0	.36	2.88	
			Led bulb -0						
			Fan-0						
8	5	Corrider	Tube light- 1	60	441			3.528	
			Led bulb -49	9	60	0.4	41	0.48	
						C). 6		

Total Units Consumed: 68.64



10. PHOTO GALLERY














PRINCIPAL Dadi Institute of Engineering & Technology

3

The Deputy Electrical Inspector Plot No. 2,Sector-10,M.V.P.Colony Visakhapatnam - 530017 M/S Dadi Instituteof Engineering & Technology, NH-16, Anakapalle-531002

Lr. No. DyEI/VSP/TECH/ Exceeding 550V/D. NO: 20/2023, DATED: 03-01-2023.

Sir,

Sub: Order under Central Electricity Authority (Measures relating to Safety and Electric Supply) Regulations' 2010 (As Amended to date)

Ref: 1. G.O.Ms.No. 28 ENERGY (SERVICES) DEPARTMENT.Dated: 21-07-2012 2. Our Lr. No. DyEI/VSP/TECH/HT-1007/D.NO:2380/2022, Dated:22-12-2022(Inspection Report)

The Existing Electrical Installation, as mentioned in the Inspection Report cited above, at M/s. Dadi Instituteof Engineering &Technology, NH-16,Anakapalle District were inspected under Regulation 30 of Central Electricity Authority (Measures to Safety and Electric Supply) Regulations' 2010 (As Amended to date) by this office on 08-12-2022 for the year 2022-23 and issued Defects Notice (Inspection Report) vide reference 2nd cited above. It is hereby acknowledged that your Compliance Report, in response to our Periodical Electrical Inspection Report was received and the same appears to be generally in order. However you are solely responsible to maintain and upkeep the Electrical Installation free from Danger at all times for all Safety Measures

The next Inspection under Regulation 30 is due in the month of August-2023


Your's Faithfully

Electrical hspector

Visakhapatnam Sub-Division Govt. of Andhra Pradesh **GEPUTY LITE FIDAL MASPLE TO**

REST ³⁰	Green Campus Audit Report	Date: 25 th Oct 2022
--------------------	---------------------------	---------------------------------

GREEN CAMPUS AUDIT REPORT 2022-23



DADI INSTITUTE OF ENGINEERING & TECHNOLOGY NH-16, ANAKAPALLE VISAKHAPATNAM-531002 ANDHRAPRADESH

Green Campus Audit Assessment Team

1	Dr Challa Narasimham Principal, DIET	Audit Chairman	Gr8
2	Dr R Vaikunta Rao Vice Principal, DIET	Member	Readent -
3	Mr. B Sudheer Kumar Asst. Professor DIET	Green Campus Coordinator	B.S.T
4	Mr. A. Kiran Kumar Asst. Professor DIET	Member	J. Or Chaman
5	Mr. K. Soma Sekhar Asst. Professor DIET	Member	k.mas
6	Mr. M. & Guptha Asst. Professor DIET	Member	relegton
7	Dr L Prasanna Kumar Assoc. Professor & HOD DIET	Member	L.P. Krow
8	Mr. A Krishna Nag Assoc. Professor & HOD DIET	Member	Dist
9	Mr. N Ramu HOD DIET	Member	N. Qub
10	Mr. P Srinivas AO DIET	Member	P. Solininosoopo
11	Mr. B Srinivas PD, DIET	Member	Jung
12	Dr Rekhapalli Srinivasarao REST Pvt Ltd	Member	Surrivilage
13	DI C dl' 1 M month DECT Dat	Environmental Consultant	1] Settish
14	1 1 1 D 11111 1	External Auditor	-Ry Rose
15	Mr. A Rama Akhilesh REST Pvt Ltd	External Auditor	Rtube?

Dadi Institute of Engineering and Technology, Anakapalle, Andhra Pradesh

Page 2

SI. No.	Titles/Topics	Page No.
01	Introduction	3
02	Objectives	4
03	Methodology of Green Auditing	8
04	About DIET	9
05	Eco-score Assessment	11
06	Audit recommendations	22
07	Appendix	35
08	Photo gallery	60

CONTENTS

1. INTRODUCTION:

Green Campus Audit assessment is a process of systematic identification, quantification, recording, reporting and analysis of components of environmental diversity of various establishments. It aims to analyze environmental practices within and outside of the concerned sites, which will have an impact on the eco-friendly ambience. Green audit can be a useful tool for a college to determine how and where they are using the most energy or water or resources; the college can then consider how to implement changes and make savings. It can also be used to determine the type and volume of waste, which can be used for a recycling project or to improve waste minimization plan. It can create health consciousness and promote environmental awareness, values and ethics. It provides staff and students better understanding of Green impact on campus. If self-enquiry is a natural and necessary outgrowth of a quality education, it could also be stated that institutional self-enquiry is a natural and necessary outgrowth of a quality education toward a sustainable future. As environmental sustainability is becoming an increasingly important

issue for the nation, the role of higher educational institutions in relation to environmental sustainability is more prevalent.

Green audit is a potential tool which can be used effectively by an educational institution for resource usage identification and optimization. 'Green auditing is the process of identifying and determining whether institutions practices are eco-friendly and sustainable'. The main objective to carry out green audit is to check green practices followed by the college and to conduct a well formulated audit report to understand where it stands on a scale of environmental soundness.

2. OBJECTIVES:

The Green Campus Audit assessment of an institution is becoming a paramount important these days for self-assessment of the institution, which reflects the role of the institution in mitigating the present environmental problems. The college has been putting efforts to keep the environment clean since its inception. But the auditing of this non- scholastic effort of the college has not been documented. Therefore, the purpose of the present green audit is to identify, quantify, describe and prioritize framework of Environment Sustainability in compliance with the applicable regulations, policies and standards. The main objectives of carrying out Green Campus Audit are:

- 1. To document practices and implementation of rain water harvesting
- The document the quality of recycled waste water for gardening, Zero Liquid Discharge Concepts
- 3. To document the solid Waste disposal system and e-waste management
- 4. To document the ambient environmental condition of air, water and noise in the campus.
- 5. More efficient resource management, paperless offices
- 6. To provide basis for improved sustainability and biodiversity
- 7. To create a green campus

- 8. To enable waste management through reduction of waste generation, solid- waste and water recycling
- 9. Recognize the cost saving methods through waste minimizing and managing
- 10. Impart environmental education through systematic environmental management approach and benchmarking for environmental protection
- 11. Financial savings through a reduction in resource use

Benefits of Green Campus assessment:

Green Campuses can have tremendous benefits, both tangible and intangible. The most tangible benefits are the reduction in water and energy consumption right from day one of occupancy. The energy savings could range from 20 - 30 % and water savings around

30 - 50%. Intangible benefits of green campus include health & well-being of the occupants, enhancing air quality & promoting biodiversity, safety benefits and conservation of scarce national resources. To provide basis for improved sustainability and to create a green campus.

Benefits to the Environment

- > Environmental impacts of the campus are quantified
- > Improves overall environmental performance
- Improves waste management
- Decreases resource use
- Improves management of environmental aspects

Benefits to the Institute

- > Good publicity-Green campus flag flies over the Quad throughout the year
- Empowers students and staff
- Encourages innovation and change

- Reduces associated costs
- Prevents and reduces environmental impacts
- Creates a more balanced campus community
- Sets an example in the locality
- > Institute becomes a better neighbor, Enhancement of college profile

Benefits to the Students

- Improves learning outcomes
- Research skills (developing an action plan, investigation, setting targets, monitoring programme and reporting progress)
- Introduction to new topics
- Transferrable skills to work place-Communication, facilitation, team work, committee services.
- > Developing an environmental ethic and value systems in youngsters.

Steps to be followed in making of a successful Green Campus: The motivation for a successful Green Campus must begin at the top and originate throughout the rest of the campus. Without a strong message of commitment and involvement from both the management and the administration, well-intentioned initiatives may be too fragmented to allow for campus-wide participation and too easily undermined by nay Sayers and other obstacles. Once the decision to become a Green Campus is made, then the real work begins.

The following features plays a key role in making a campus green:

- <u>I.</u> <u>Strategic Planning:</u> Institutions that cultivate a vision of sustainability must adopt sophisticated strategic planning to allow their top management to assess the full arrange of the institution's effect on the environment. The institutions auditing, and forecasting techniques use by these firms help them anticipate a wide range of external influence on the institution, not just ecological influence.
- II. <u>The Administration of Management:</u> The administration of management has a very important impact on the business decisions they make relating to building design, repair and renovation, building operations and maintenance, procurement practices, waste management, custodial services, energy management, transportation, food service and dining operations and hostel management.
- III. Academic Departments: The learning model is very well suited to the institutions environment and is a way to integrate knowledge base with local requirements and applications. This can have an immediate benefit depending on the nature of the service requirement. Further educational opportunities exist with developing courses on sustainable development, informal workshops and training as well as distance learning. The evolution of a learner friendly class room in environmental and long-term issues is a perspective to solve the question of sustainability.
- IV. The Institutions Research Activity: The research activity of the institution has a significant role in terms of its short and long-term impacts. The research activity includes publication of papers, magazines, journals, research articles, conducting workshops, seminars, awareness programs on environmental and sustainability issues. Areas for research could also include large scale composting, procurement practices, production methods, alternative energy sources, and any number of building design, construction, operations, and maintenance practices.
- \underline{V} . The Local Society: The local society can also provide variety of resources to support the sustainability endeavor and which includes alumni, the business community, local public, transportation providers, vendors, utility suppliers, local organizations and associations.

3. METHODOLOGY OF GREEN AUDITING:

The purpose of the audit was to ensure that the practices followed in the campus are in accordance with the Green Policy adopted by the institution. The criteria, methods and recommendations used in the Eco-audit, Green Audit and Energy audit were based on the identified risks. The methodology includes: preparation and filling up of questionnaire, physical inspection of the campus, observation and review of the document, interviewing responsible persons and data analysis, measurements and recommendations.

The methodology adopted for this audit was a three-step process comprising of: Data

Collection – In preliminary data collection phase, exhaustive data collection was performed using different tools such as observation, survey communicating with responsible persons and measurements.

Following steps were taken for data collection:

Data about the general information was collected by observation and interview.

The power consumption of appliances was recorded by taking an average value in some cases (Ref Appendix).

Data Analysis - Detailed analysis of data collected include: calculation of energy consumption, analysis of latest electricity bill of the campus. Data related to water usages & waste management were also analyzed using appropriate methodology.

Recommendation – On the basis of results of data analysis and observations, detailed recommendations given in Section-6.

4. ABOUT DIET:

Dadi Institute of Engineering and Technology is approved by A.I.C.T.E, accredited by NAAC and permanently affiliated to JNTUK-Kakinada. DIET received UGC 2(f) & 12 (b) inclusions. It is a premier educational institute founded by well-known Academician and Philanthropist Sri Dadi Veerabhadra Rao with an objective of providing qualitative education to the people of Visakhapatnam and its suburbs in the year 2006. Since inception the institution is strictly following the founder's perspective and it rose to one of the top preferred institutes in the north coastal districts of Andhra Pradesh for quality education. The highlighting feature of the institute is that, it is the only institute in the state to have highest number of professional bodies of National and International chapters, functioning effectively and helping student fraternity in their holistic development.

National Bodies like NRDC have inked MOA with DIET for Providing IP & Technology Commercialization Services-An agreement in the form of MOA was signed between National Research Development Corporation (NRDC), an Enterprise of Department of Scientific & Industrial Research, Ministry of Science & Technology, Govt. of India and Dadi Institute of Engineering and Technology.

The institute has produced about two thousand and five hundred engineers during last 14 years. Many of DIET alumni are placed across the globe in reputed multi -national companies and are doing a considerable service and playing their part in 'Nation Building'. The institute has provided individual cubicles to the staff in the staff rooms, waiting halls for girls, and spacious sheds for vehicle parking, mineral water plant for drinking water, a well-furnished canteen, and on campus health center with all emergency health equipment. It has its own fleet of buses to help students and faculty to commute from various of the parts city of and suburbs. The management aims at academic excellence and Visakhapatnam its has left no leaf un-turned to achieve it. DIET has always adopted itself to the changing needs of the technological world and improved its infra-structural facilities to provide the student community the best facilities to excel in the engineering and management programs.

Quality improvement has been the hallmark of the success saga of the institution and is certified by ISO 9001:2008, ISO 14001:2004 & OHSAS 18001: 2007 certifications.

Institute is offering the following courses:

B. Tech (CSE, CSE (AI & ML, DS), ECE, EEE, CIVIL)

M. Tech (Power & Industrial Drives, Systems & Signal Processing, Computer Science & Engineering) MBA

Polytechnic (EEE, ECE, CIVIL)

DIET having Facilities:

Library and Digital Library

Entrepreneur Development Cell

Diet Literary & Cultural Club NSS

Students Activity Canter

Laboratories

Model Class Room

Classrooms and Tutorial Rooms

Faculty Cabins

Students Service Centre Medical

Centre

Faculty Dinning Hall

Cafeteria Conference

Hall Girls Waiting

Hall Transport

Facility

5. ECO-SCORE ASSESSMENT:

Based on the three audit (Green, Eco & Energy) checklists, all the 20 components of eco- score calculated. Eco-score on a scale of 1 for very poor to 5 an exemplary.

GR	EEN CAMPUS Eco-Score for DIET	REST [®]					
ECO SCORE ON A SCALE OF 1 FOR VERY POOR TO 5 AN EXEMPLARY							
S.NO	PARAMETER	ECO SCORE					
1	Rain Water harvesting:	4					
2	Terrace farming:	1					
3	Neutralization Tank:	2					
4	Zero Liquid discharge	1					
5	Hazardous and e-waste management	3					
6	Paperless office	3					
7	Fire and safety provisions	2					
8	Wealth from waste	1					
9	Green Curriculum	3					
10	Internal Revenue Generation	2					
11	Ban on plastics	2					
12	Environmental Education	2					
13	Energy Efficiency	3					
14	International Carbon Trade	2					
15	Environmental Self Audit	1					
16	Biogas Plant/Vermicompost	2					
17	DG Set stack	1					
18	Noise	3					
19	Green building concepts	2					
20	Biodiversity of campus	2					
	TOTAL ECO-SCORE	42					
	IDEAL ECO SCORE =20X5 = 100						

The above score was calculated according to the following observations during audit.

1. Rain Water Harvesting

During the site visit observed that rain water harves system practices are good,

Facility having two recharge pits, each having capacity KLD.





2. Roof Top Farming

The Entire campus is does not maintained Roof Top Gardening. Part of the building terrace having greenery.



3. Neutralization Tank

College having the Chemistry lab & Environmental Lab, But the effluent water directly discharges into drainage.



4. Zero Liquid Discharge

The college is not maintaining the waste water treatment. Run-off water by storm water channels going to drainage.



5. Hazardous waste & E-Waste management

E-waste: College having valid MoU with Green waves Solutions Visakhapatnam, but the practices were not good, during site visit we found that so much E-waste materials dumped in the Terrace. Hazardous Waste: College having does not maintain Hazardous waste management.

6. Paperless office.

The college having good practices paperless office best practices like online trainings to students, conducting goggle meets with faculty, Google classroom, E-Lectures and E- Reports etc.

7. Fire and Safety Provision

During the site visit we found the there is no Exit routes are not clearly Displayed and building Evacuation plans are not Displayed in each floor and Periodical Inspection of Fire Extinguishers and Fire Hydrants System are not maintained.

We found that there are no Safety precautions and steps to follow in case of fire outbreaks, fire alarm systems are not in working condition, there is no proper checklist for maintenance of the firefighting equipment

The periodical Fire Mock Drills are not conducted, the electrical safety is also very low due to open wiring in Back side of the building.

The maintenance of the solar system is not good condition because the batteries the distilled water levels are drained and flammable materials are kept beside the batteries like paints, wood debris and Papers.







8. Wealth from Waste

College is not maintained any waste management practices.

9. Green Curriculum

The college management shows that there is no separate Green curriculum but they maintained NSS in Adopted Villages.

The seminars and conferences not related to the Environmental Issues. The Students and Academia should not involve in Eco Tourism.



10. Internal Revenue Generation

The infrastructure in the laboratories in Civil Department was generating the internal income in the name of consultancy works.

11. Ban on plastics

The campus is following the Swachha Bharat guide lines but need to increase the display boards and slogans.



12. Environmental Education

There is no trainings and Awareness Campaigns regarding Environmental Challenges No documented evidence is found.



13. Energy Efficiency

The College having 2kwp solar energy system is using in main gate. The college also creating the awareness among the students on the Energy efficiency. The college is maintained the LED lighting and there is no CFL and UV lights in campus.



14. International Carbon Trade

There is no policy on the Carbon Trade in the Campus.

15. Environmental Self Audit

There is no internal Environmental self-auditing and ISO 14001 Certification was expired. The college having Environmental policy but it is sub Stranded.

16. Biogas Plant/ Vermicompost

The college is not maintained Biogas Plant/ Vermicompost, As no hostel facility food waste is less, but waste from canteen facility, dumped into open pit, composting not properly happening.



17.DG Set Stack

The college having the Capacity of DG Set 125KVA. The DG Set Stack was not maintained as per standards. And also stack emissions reports are not maintained. Flammable materials stored beside the DG Set. There is no fire safety Equipment near the DG Set.



18.Noise

Noise measured in class room and outside of the campus it is in standard levels. Good initiatives have been taken to control noise pollution by display boards.



17. Green Building Concepts

There is no practices regarding green building concept

18. Biodiversity of the campus

There are no Existing practices; previously in college campus Animals and Birds were there.



6. AUDIT RECOMMENDATIONS

1. Rainwater Harvesting -Eco-score #4

Rain is the main source of water on the earth. Most of the water is getting drained off in to the drains or streams in the form of runoff. In the coastal regions this runoff enters the sea. To conserve this water, rainwater harvesting is the best technique to be followed locally which in turn will have a great impact globally. Rooftop rainwater/storm runoff can be harvested in campus through:

- Recharge Pit
- Recharge Trench
- Tube well
- Recharge Well

Recommendations at DIET

- 1. Divert water to proper storm water channel constructed in the campus premises without wastage of any runoff.
- 2. Divert the water to pits at different positions in the campus such that ground water recharge can be attained.
- 3. Divert water to harvesting tanks or nearby water bodies in the premises
- 4. Reuse the collected water for gardening and for domestic uses
- 5. Use the water as construction water and for raw water in the Treatment plant in the campus

2. Terrace Farming -Eco-score #1

Rooftop gardens are man-made green spaces on the topmost levels of industrial, commercial, & residential structures. They may be converted into play spaces, give shade and shelter, or simply be there as a living, green area. Besides the benefit, roof plantings may give food for the birds and small creatures, control temperature, hydrological benefits, architectural enhancement, habitats or corridors for wildlife, recreational opportunities, and in large scale, it may even have ecological benefits. The perform of cultivating food on the rooftop of buildings is sometimes referred to

as rooftop farming. Rooftop farming is generally done using the green roof, Hydroponics, Aeroponics or Air-dynaponics systems or container gardens.

Recommendation at DIET:

- Generate income and can provide some local employment for the poor-can be educated to the local people
- Utilizing otherwise unused roofs to make an income internally.
- Engaging in low time-consuming work that can be shared with other jobs.
- Establishing food security by providing fresh, safe, & healthy produce for the hostels.
- Contributing to environmental sustainability & natural resource management.
- Reducing heat on residents living on the top floor of buildings, which helps them save electricity by means of fans or AC less.

3. Neutralization Tank-Eco-score #2

Chemistry labs effluent has variation in its pH on a large scale. The lab effluent from an educational institute generally comprises of acids like HCl, HNO3, H2SO4, EDTA and bases like NaOH, CaOH, Na2CO3, NH3 whose pH ranges from 2 to 13. This effluent causes adverse effects when disposed directly onto land or water bodies.

As per effluent standards, Schedule VI of Environment (Protection) Act, 1986 all the parameters should be in the prescribed standards. Neutralization is a chemical reaction in which acid and base react to form salt and water bringing the pH near to 7. This principle is used to control the variation of pH of the lab effluent.

Recommendation at DIET:

Employing a neutralization tank is found to be the more suitable method to achieve neutralization. Recycle this neutralized water, after Ph correction into waste water tank. Avoid drainage the laboratory waste water into storm water channel.

4. Zero Liquid Discharge-Eco-score #1

Educational Institutes should follow Zero liquid discharge to meet with the environmental regulation in a challenging way. The institute has to identify potentially recyclable streams and applicability of four R's (Reduce, Reuse, Recycle and Recover). By achieving ZLD status and due to recycling of wastewater, the fresh water consumption of the campus can be reduced.

Recommendations:

The treated water can be used in the campus for gardening purpose, watering plants and lawns, in toilets flushes, in HVAC Cooling, Sludge generated from the Sewage Treatment Plant shall be rich in organic content and an excellent fertilizer for horticultural purposes.

5. Hazardous and e-waste management-Eco-score #3

Hazardous Waste Management Rules are notified to ensure safe handling, generation, processing, treatment, package, storage, transportation, use reprocessing, collection, conversion, and offering for sale, destruction and disposal of Hazardous Waste. These Rules came into effect in the year 1989 and have been amended later in the years 2000, 2003, 2008 and with final notification of the Hazardous and Other Waste (Management and Transboundary Movement) Rules, 2016.

Recommendations:

- 1. Segregate different types of wastes as dry and wet waste
- 2. Hazardous waste collection into separate waste yellow-colored bags

- 3. E-waste collection bins
- 4. Initiate disposal methods with approved contractors (already DIET having MoU)

6. Paperless Office-Eco-score #3

Educational Institutes will deal with a lot of paper work throughout the year. This creates a demand for paper which in turn needs a lot of pulp for the manufacture of paper.

Recommendations at DIET:

Digital Display boards: Digital display boards helps the students to know the updates in the college and will reduce the paper load in the campus. And also helps to know about the events happening in the campus.

Paper Recycling: The campus should collect all the waste paper and should go for paper recycling on half yearly or yearly basis, such that the recycled paper can be used for preparing logbooks or attendance registers, etc.,

Environmental Data display: Every campus should go for environmental data display such that pupil and the visitors should aware of the ambient conditions in the campus, such that there will be a clear idea of the environment in which the students are surviving.

Digital classes by zoom, google meet, Microsoft teams etc.,

7. Fire and safety provisions-Eco-score #2

According to the code, "Every building shall be constructed, equipped, maintained and operated as to avoid undue danger to the life and safety of the occupants from fire, smoke, fumes or panic during the time period necessary for escape."

According to the National Disaster Management Authority of India (NDMA) every school/Institute has to strictly abide by certain rules and regulations to prevent fire outbreak and ensure safety. Fire Prevention and Fire Safety

measures should be part of the initial design, and also require regular maintenance and testing.

Recommendations at DIET:

- Flammable and hazardous materials sources are limited, isolated, eliminated, or secured: This includes electrical lines and appliances, heaters and stoves, natural gas pipelines and LPG canisters, flammable or combustible liquids.
- 2. Exit routes are clear to facilitate safe evacuation in case of fire or other emergencies.
- 3. Detection and alarm systems (especially urban setups) are working.
- 4. Fire extinguishers are regularly refilled.
- 5. Other firefighting materials and equipment is maintained.
- 6. Electrical systems are maintained and operable, in compliance with fire safety design criteria.
- 7. Fire drills must be held regularly while Institute is in session.
- 8. Every room in the school should have a map posted identifying two ways
- 9. Safety audits such as electric safety audit such as checking of the electrical system by an electrician and fire safety audit which involves checking for possible sources of fire and identifying inflammable items within the Institute must be done regularly.

8. Wealth from waste-Eco-score # 1

Wealth from waste is a best technique to be implemented in the educational institutes to promote and make the pupil aware of the sustainable practices. This brings a clear idea of what we are wasting instead of making it in to a good resource. Anything of value is called a resource, whereas the waste which in turn be converted in to a valuable resource is being kicked off in to the bins.

Recommendations at DIET:

The wastes such as Demolition waste, garbage from the kitchens, remaining food from the canteens, paper from the offices, Water from Kitchens, water from STP and Neutralization Tank can be converted into useful products. Encourage students to make innovative projects.

Eco-friendly pavements.

Rubber tire benches at play grounds and at open classroom Sitting

benches with used plastic bottles.

Life saver boats with used plastic bottles.

9. Green Curriculum-Eco-score #3

The current global energy and environmental crisis, the possible impact it might make on future generations, the fact that energy demand is increasing, and oil prices that have risen steadily have brought the demand for more efficient buildings, homes, cars, and consumer products to the fore.

Recommendations at DIET:

Existing **Open classroom** to be developed fully and operational.

Seminars and Conferences to be conducted on Environmental Issues and expert lectures and discussions be made regular in the curriculum.

Eco Tourism: The Indian Government has its views on conserving the environment and has given ministry for Tourism. The Department of tourism is encouraging the ecotourism everywhere in the country. The students and the academia should be involved in the ecotourism.

10. Internal Revenue Generation-Eco-score # 2

Revenue generation is an art every institute has to adopt. Along with technical education the institute should be in a position to earn income to the institute with the help of the laboratories in the institute itself. The infrastructure in the laboratories should be in a position to generate internal income in the name of Consultancy works. The infrastructure in the laboratories in Civil Department was generating the internal income in the name of consultancy works.

Recommendations at DIET:

Existing Civil and Environmental Laboratories can be used for consultancy services.

11. Ban on plastics -Eco-score # 2

The University Grant Commission (UGC) on Friday, August 30, 2019, issued guidelines to ban the use of plastic in universities and educational institutions. **Swachhata Hi Sewa Campaign** is being launched by the Government of India from September 11, 2019, to October 02, 2019 with an aim to eliminate the use of plastic and to dispose of plastic waste.

Recommendations at DIET:

- 1. Strive to make the campus 'plastic-free' by systematically banning the use of plastic and replacing the same with suitable environment-friendly substitutes.
- 2. Ban use of single-use plastics in canteens, shopping complexes in the institution's premises and hostels, etc.
- **3**. Carry out awareness drives and sensitization workshops on the harmful impacts of single-use plastics.
- 4. Mandate all students to avoid bringing non-bio-degradable plastic items to the institutions.
- 5. Encourage students to sensitize their respective households about the harmful effects of plastics and make their households 'plastic-free'.

6. Install necessary alternative facilities like water units to avoid the use of plastic water bottles, and encourage the use of alternative solutions like cloth bags, paper bags, etc, instead of plastic bottles, bags, cover, and other goods on campuses.

12 Environmental Education-Eco-score #2

Environmental education is a process that allows individuals to explore environmental issues, engage in problem solving, and take action to improve the environment. As a result, individuals develop a deeper understanding of environmental issues and have the skills to make informed and responsible decisions.

Recommendations at DIET:

- 1. **Eco-club** should be established
- 2. Awareness and sensitivity to the environment and environmental challenges
- 3. **Knowledge and understanding** of the environment and environmental challenges
- 4. **Attitudes** of concern for the environment and motivation to improve or maintain environmental quality
- 5. Skills to identify and help resolve environmental challenges
- 6. **Participation** in activities that lead to the resolution of environmental challenges

13. Energy Efficiency-Eco-score # 3

The goal of green building is to increase the efficiency of resource use (including energy, water and materials) and reduce the building's negative impacts on the environment during the building's lifecycle. "Zero energy" buildings achieve one key green building goal of reducing energy use and greenhouse gas emissions. The College having 2kwp solar energy system is using in main gate. The college also creating the awareness among the students on the Energy efficiency. The college is maintained the LED lighting and there is no CFL and UV lights in campus.

Recommendations at DIET:

- 1. Building energy efficiency is key to a clean energy future, roof top solar power to be adopted fully.
- 2. Environmental Awareness: Environmentally conscious students, faculty and staff should be eager to develop and implement energy efficiency solutions.
- Innovation Hubs: Campuses should provide testing grounds to save energy, using "intelligent" information technology and experimenting with zero-net energy and passive building techniques.
- 4. College fertile grounds for building energy efficiency improvements
- 5. widespread adoption of low-energy LED lighting, and undertake building retrofits to improve insulation and upgrade heating and cooling equipment.

14. International Carbon Trade- Eco-score #2

Greenhouse gas emissions – **a new commodity** was created in the form of emission reductions or removals. Since carbon dioxide is the principal greenhouse gas, people speak simply of trading in carbon. Carbon is now tracked and traded like any other commodity. This is known as the "carbon market." Recommendations at DIET:

- 1. Encourage transportation in such a way that to reduce CO2 emissions.
- 2. Increase awareness among the students and staff to reduce CO2 emissions per person
- 3. Encourage carpooling by the staff

15. Environmental Self Audit-Eco-score #1

Environmental auditing used to be conducted only by firms that were already in the environmental "fishbowl", such as large chemical manufacturers and hazardous waste disposal companies. But recent days it's applicable to institutions as well. **Systematic discovery** of the violation through an environmental audit or a compliance management system. ISO 14001 Certification was expired. The college having Environmental policy but it is sub Stranded.

Recommendations at DIET:

Environmental self-audit should be conducted once in a month as per prescribed check lists.

ISO-14001 certification to be renewed.

16. Biogas Plant/Vermicompost-Eco-score # 2

A biogas plant is where biogas is produced by fermenting biomass. The substrate used for the production of this methane-containing gas usually consists of energy crops such as corn, or waste materials such as manure or food waste.

There are regular waste disposal problems in almost all Institutions like hostels, hospitals, convents, old age-homes, etc. where more peoples are staying together. In the same time the cooking fuel consumption of these Institutions is also very high. Fairly large quantities of firewood and other cooking fuels are consumed for routine cooking purposes.

Recommendations at DIET:

Vermicomposting is applicable for DIET:

Existing open collection pit should be changed into ditch, so that canteen and wet waste can be converted into manure by vermi composting process.

17. DG Set Stack-Eco-score #1 Installation

of stack as per norms

Every Organization will be equipped with a backup power or power generating devices in the absence of normal power supply. A stack of reasonable height be constructed to the DG sets to eliminate the smoke and the gases from the DG sets. Recommendations at DIET:

The college having the Capacity of DG Set 125KVA. The DG Set Stack was not maintained as per standards.

Diesel Generator exhaust stack height should be increased to as per the below calculation.

Exhaust stack height: In order to dispose exhaust above building height, minimum exhaust stack height should be, as per latest CPCB/ local pollution control board norms.

For DG set below 800 kW H

 $= h + 0.2 x \sqrt{kVA}$

Where H = height of exhaust stack h = height of building.

For DG set above 800 kW - Minimum 30 meter In

case building height is more than 30 meter

Stack Height = Building height + minimum 6 meter.

Note: Exhaust stack height should be considered of maximum value of the above.

18. Noise -Eco-score # 3

Noise generation in any campus or institutions are mainly from vehicular and DG sets. Noise measured in class room and outside of the campus it is in standard levels. Standards:

Acceptable Noise levels, IS 4954-1968

Accept	Acceptable outdoor Noise in residential areas		atdoor Noise in residential Acceptable indoor Noise levels for various types buildings		types of
S. No	Location	Noise level dB(A)	S, No	Location	Noise level dB(A)
1	Rural Region	25-35	1	Radio and TV studio	25-30
2	Suburban Region	30-40	2 3	Music Room	30-35
2 3	Residential Region	40-50	3	Hospitals, class room, Auditorium	35-40
4	Urban Region (residential and	40-50	4	Apartments, Hotels, homes, conference rooms, small offices	35-40
	business)		5	Court rooms, private offices,	40-45
5	City/Town	45-55	87	libraries	2220PEC
			114	Large public offices, banks,	45-50
			6	stores, etc.	1004555
				Restaurants	50-55
			7		

Recommendations at DIET:

1. Construction of barriers

The plants are the best absorbers of sound, it was experimented with some traditional plants like Mango, Neem, Sapodilla Plant (Sapota), Berry Tree (Neredu), Rose Plant, Almond Tree (Badam), Goose Berry Plant (Usiri), Lemon and Some bushes.

Name of the Plant	Sound Pressure Levels dB(A)		
	At 5m	At 3m	
Mango Tree	64.0	63.0	
Bushes	62.0	60.5	
Berry Tree (Neredu)	65.0	64.2	
Rose Plant	66.2	65.8	
Sapodilla Plant (Sapota)	66.5	66.0	
Almond Tree (Badam)	65.2	65.0	
Goose Berry Plant (Usiri)	66.5	66.0	
Lemon	66.3	66.8	
Neem	65.4	65.0	

- 2. Develop Isopleths for the campus.
- 3. Conduct Noise Survey in and around campus.

19. Green Building Concepts-Eco-score #2

As per the National Green Building Standard, 7 components of green buildings are

- Life cycle assessment.
- Siting and structure design efficiency.
- Energy efficiency.
- Water efficiency.
- Materials efficiency.
- Indoor environmental quality enhancement.
- Operations and maintenance optimization.
- Waste reduction

Recommendations at DIET:

Open classroom to be developed

Solar power to be adopted, all 5 star rating A/C to be used, LED lighting should be adopted in all building and street lights.

20. Bio-Diversity of campus-Eco-score # 2

Naming the plants, trees, shrubs, and climbers that are grown in the campus with the common name will enable the public to recognize the plants and its uses in the local traditional practices. Naming the Plants following the IUCN (International Union for Conservation of Nature) is mandatory as it is understandable at the international level. This will help to educate the students and all the stakeholders of the Institution on the scientific name and labelling the uniqueness such as medicinal properties or other uses will also be an added advantage.

Recommendations at DIET:

Waste water collection pond to be developed

Trees plantation around the pond will make the eco-friendly the biodiversity in the campus.

7. APPENDIX

Topography

Total campus area - 10.50 ACK Total main Block (college) Built UP Arca - 0.5123 Acres. civillab - 0.175 Acre state - 0.069 Acre Security (1) - 0.00 /1 Acre Pankirfarea (P.0000m) - 0.081 Acre conteen area - 0.112 Acre Total Build UP area - 0.5/23 + 0.112 + 0.175+0.069+0.011+ 0.081 => 0.9504 Acre Total stating once - 9.54 Acter [10.50-09504]. <u>controloned</u> water resources, - 3 bodes- [1HP- Graneshtemple, 3HP. security differences 10HP- Civil Labs]. R. O. Plant coracity - 2000 Lit, Daily usofe min - 3500 Lit[Obirking costyle do water - 60% (conten, wightoors etc), Odinking up %.

Water demand data

por applia demand. usofe in stores. Jean 777875 2016 2017 787500 2018 9 2000 2019 784000 2020 48000 787500 2021 Total usofe of water @ 2022 to 2026.

3987975 lit Capptoximate



Green belt data

Rekhapalli Environmental Solutions & REST **Technologies** Private Limited Regd. Office Address: H. No: 7-15/1, Grandhalayam Street, Viljeswaram-534302; A.P. India Site Office Address: D. No. 1-59/1, Seethampeta-534350 GST IN : 37AAICR3645K1ZY Contact: 08813-285123/ 9494285123 CIN: U74599AP20179TE106103 0 Type of tree: Coconut Scientific Name: Cocus Nucifera No of trees : 93 Location : Near vinayaka temple, backside of college, Parking area, Mear main gate, Near well, Near civil labs 0 Type of thee : Banil Scientific Nome: Ocimum tenuiflorum No. of trees . location: Near vinabalia temple, opposite to Seminan Hall, Notice bound (news) () Type of tree : Albevera Scientific Name: Aloca barbadensy miller No. of trees : 4 location: Off EDC Cell, stear parking @ Type of thee : Neem Scientific Nome: Azadirachta Índica No of trees: 15 location. Information will, Backside grounder, Near civil labs @ Type of tree : Papaya Scientifie Name: Carica Papaya No. of trees : 20 le cation : Beride Cadeleaia, Bactile q'cottege, Backride & civil labs BORNER BRANCHER And and a fideral and

Stype of Trees : Almond Scientific Name: Prunus Dulcis No of thees: 10 " location: Near indoor games, Near civil laby (9) Type of Tree : Bamboo Scientific Name: Bambus oideae No. g trees : Group of trees Location: Civil Labs, Near indeorgames, Parking area (1) Type of tree: Banana Scientific Name: Musa acuminata No. of trees : Group of trees location: Backside of Seminar hall, Infront of office Type of tree; Hibiscus Scientific Name: Hibisaes rosa - sinensis No. of trees: 9 location: Beside canteer, Back Side of college, News Stores (10) Type of tree: Amla Scientific Name: # Phyllanthus emblica linn No.og trees: 2 location: Mear parking area, Backside of college. "Type of tree: Custoord Apple Scientific Name: Annona squamosa No. of trees: 1 location: Backhide of college.





Rekhapalli Environmental Solutions & Technologies Private Limited

Regd. Office Address: H. No: 2-15/1, Grandhalayam Street, Vijjeswaram-534302, A.P. India. Site Office Address: D. No: 1-59/1, Seethampeta-534350 GST IN : 37AAICR3645K12Y Contact: 08813-285123/ 5494285123 CIN: U74999AP2017PTC106103

- Type of tree: formegranate Scientific Name: Purica Granohum No of trees : 1 Location: Backhide of college.
- Type of tree: Mango Scientific Mame: Mangifera Indica No.of trees; 4 Location: Backside of college
- (1) Type of tree: Teak tree Scientific Name: Tectoria Grandis No.15-trees: 8 location: Backside of college, Near entrance, Civillabs
- Type of tree: Chikou Scientific Name: Manilkara Zapota No. of trees: 2 location: Beside canleen
 - (b) Type of tree: Sy zygium cumin; Sy Scientific Name: Black berry No.oz trees: 2 location; Beside conteen, Civil labs



bust detres tritaged settional ore.

Adule on additioning addressing of



)Type of tree: Manigold Scientific Name: Tagetes No. of trees: 80 P Administrative office. of Infront location : Infront of seminor hall,



22.00

Energy Data

Rekhapalli Environmental Solutions & REST **Technologies** Private Limited Regd. Office Address: H. No. 2-15/1, Grandhalayam Street, Vijeswaram-534302, A.P. India Site Office Address: D. No: 1-59/1, Seethampota-534350 GST IN : 37AAICR3645K1ZY CIN: U74999AP2017PTC106103 Contact: 08813-285123/ 9494285123. * Substartion : · input # KV . output 440. · Tyunsfagmen 160 KVA ., 50 HZ . · Description - Annange I lamp, mountainance Sports noom : · TUBE lights - 4, Fains - 6 [working] Conteen : · street lights 2441-11, 55W-6 News to Bus parting : · styeet lights you - 3, 24W-1 costage barek : · street lights anwit , [i is Not working] Solary painel: · Robing JAV, Bartleyy apparenty 150 AH -· lamps - 4021-6 Chall a Characterization in the Party of Social Mitta in a statistic or a statistic of the statistic of t

Food path : wmps 404-6, 90W-1. TOHENS 80004 -2 [20 laraps] - 4 is not working gene nation : · 125KV , steguisted I fam, I light . 15+ Floor : · Founs - 32 (4 is not wonking], (6 neguraed] · lamps - 44 (negurged 6] 2nd Floon : · fains - 60 [2 is not working], [4 nequine &] . lamps - 38 [4 neguined]. 3" floo 7 : · fans - 23 (4 nequined] · lamps - 66 Ga nequined] 4th floor : · forgis - 112 [All Working] , [a neg uned] · lamps - 55 [4 neguined]. DIE



Rekhapalli Environmental Solutions & Technologies Private Limited Regd. Office Address: H. No: 2-15/1, Grandhalayam Street, Vijjeswaram-534302, A.P. India. Site Office Address: D. No: 1-59/1, Seethampeta-534350 GST IN : 37AAICR3645K12Y Contact: 08813-285123/ 9494285123 CIN: U74999AP2017PTC106103

5th floor :

· All labs

Fans :- 66

tubelighy. : 32.

Ground flool:-

LED Jamps: 88 (12 Not Willing

Farg: - 6 call wory.

Machins lob:-

Fary: 11 (all Way)

dight: 6 (all woldy)

10 Water Mant: capality: 25,000 lety, 5 Motor 14P - 2 Denkigeoria Stonge:-2000 letys.

2HP - 2- Walle bades agaaly 1- 5000 leters

()

-

find tables <u>lanked integration</u>

Relate and wholesaling mirffirefanitions ang

· Forn -1 , TUBE light -1. Fine Wasten pumping motor : · IOHP motog · Description : Forn - 1 : light - 1 . Medical noom : · lights - 3, fons-4 stopes : · lights -1 , fains-2 · KEROK marchine - 1 conference hall -1 : · Fans-4 . TUBE lights - 2 conferance hall - 2 : · Foins -3 , lights -2 , AC-1 Save noom : · lights - 3 , Fains - 5 . Human gerounces - HR :-· Forns -2 , lights - 2 , printens -2 · systems -2 [rlight is neguined]. Fluid marchines last : + lights - 404-3 Engineening workshop last : · lights 404-3, 604-1, shand poind . 1







Rekhapalli Environmental Solutions & Technologies Private Limited Regit. Office Address: H. No: 2-15/1, Grandhalayam Street, Vijeswaram-S34302, A.P. India. Site Office Address: D. No: 1-59/1, Seethampeta-S34350 GST IN : 37AAICR3645K12Y Contact: 08813-285123/ 9494285123 CIN: U74999AP2017PTC106103

Ú.

Canleen : · lights - 404 - 8, LED 2041-4, Fains-19. 1st floor : · Computer 166-1 , 11 fors · tube lights-13 [negurned 2] 3 F1007 1 · computer last -7.8; lights-10 [2 neguined] · fors . 13 . 4th froor : · MPB MC lab - 7 lights , Fains-12 5th Floor : · PE lab - Fans-7, lights-6 · cincuits las - Fons-7, lights-6 (inequined]. ALEBING · physics lab - Fains-12 - lights-10 · chemistry lass - Found - 11ghts-12

fallati yox.xxxidati.eg ek-textexidani.es

Hal Alben ImigaAcebberatum



REST[®] Rekhapalli Environmental Solutions & Technologies Private Limited

 Bite Office Address: H. No: 2-15/1, Grandhalayam Street, Vijjeswaram-534302, A.P. India.

 Site Office Address: D. No: 1-59/1, Seethampeta-534350
 GST IN : 37AAICR3645K1ZY

 Centact: 08813-285123/ 9494285123
 CIN: U74999AP2017PTC106103

Eco-Audit check list

REST

ENVIRONMENTAL AUDIT CHECK LIST

Audito	or name	V. satish	Audit Date	e: 11	10/20	2.		
Organ	ization				a second second second			
Name & Address Purpose:		Dadi institute of Engineering & Technology						
		Dadi institute of Engineering & Technology NH-16, Anakapolle, Nisakhapotham.	9963981	111, 9	19636	944		
		To ensure that the environmental management system, mainter lead environment clean and neat, Waste management, recycling and materials, plastic use in the campus are being implemented effe	ance of gro of water, o	en ca lisposa	mpus v al of se	which		
		PROCEDURE	14			111		
Pro	ocedure	Description	The second s	sponsi	bility	510		
Annual plan		Each year a plan for the environmental audit is prepared by management. This plan serves to ensure that the entire environmental management system is implemented to ensure the campus very clean and neat.	ivironmental management system is implemented to ensure					
Audit		Based on the checklists, the audit is carried out in the form of observations of campus.	in the form of Audit tea			The second		
Follow-up		Corrective action has to be taken and implemented within the prescribed duration.						
Reporting		Submission of corrective action in the form of report in association with Eco club of the institute.	in Environmental Coordina					
-	1	Eco-Audit Environmental Check list						
5. No		Requirements	- 12-3	Conformity				
3.140				4	N	N/		
1	Have inter	nal Eco audit procedures been developed and implemented?	1	V	1			
2	Have env	ironmental aspects identified and evaluated for planned ints, or new or modified activities?	or new	C AN	~			
3	Are the fol	lowing environmental aspects considered in sufficient detail?	E all	220	- 2000			
1	3.1. Wastewater effluent treatment plant 3.2. Waste management and recycling of waste water 3.3. Natural resource usage			11	11			
4	3.4. Hazardous and toxic material disposal Have responsibilities been assigned for programmes at each appropriate function and level?		~	200	C.W.			
5	and the second se			~	1			
6	Are the sig	nificant evaluation criteria reasonable and adequate?		4		-		
7	Are object	ves and targets specific, measurable, concrete and understandable	le?	1	1	12.2		
8	Has the or	ganization ensured that personnel performing environmental spe equired knowledge (e.g. education, training experience)?	ecific tasks	1	1990			

Rekhapalli Environmental Solutions & Technologies Private Limited

Regd. Office Address: H. No: 2-15/1, Grandhalayam Street, Vijjeswaram-534302, A.P. India. Contact: 08813-285123/ 9494285123, <u>rekhapalit.rest@gmail.com</u>, www.restsolutions.org ENVIRONMENTAL AUDIT CHECK LIST



	Eco-Audit Environmental Check list	_		
S. No	Requirements	1-1-1	_	
		Conf	ormity	÷
9	Are objectives and targets documented?	W.	N	N/A
10	Has a Management Representative, Environmental Engineer, Agriculture Staff been assigned?	1	-	1000
11	Have the roles, responsibilities, and authorities for the Management Representative	× .		
*20194 I		1. Marcine 1. 1		
12	Are the required resources (e.g., personnel, technology, finance) for implementation	1		
0.54	and control of the environmental management system provided by management?	1		
13	Have training on Eco Audit needs been identified?	-		
14	Are all monitoring equipment appropriately maintained and calibrated?		~	
15	Any other environmental specific invest on allo		V	-
	Any other environmental specific issues on site such as housekeeping, storage, areas, piping etc.,		V	-

	Eco Audit with respect to the Lev	iel of sta	tus	
S. No	Requirements		the second s	f Status
-	A	Good	Satisfactory	Need improvement
1	Waste water treatment facility in the campus	-	-	There is an SEP
2	Solid waste management facility in the campus	-	-	ON BUNNING
3	Renewable energy utilization (Solar energy implementation schemes)		~	only used thein gets
4	Water facility in the campus	1		and subsider
5	Availability of Biogas plant	-	-	There is no Barry Pas
6	Implementation of integrated waste treatment facility	-	-	Net to in normal
7	Practice of energy audit (Documents and awareness camp)		~	Gread but improve the decisionents & Records -
8	Any Hygienic audit conducted so far, if yes, number of microbial loads in college canteen, hostel dining hall, etc.		~	Negl to conducted.
9	Practice of water recycling process	~		Next to imperime
10	Incorporation of water leakage detection facility		~	weed to beposit
11	Functioning of Eco clubs to ensure college campus.		V	Asmintaine tok
12	Implementation of Government schemes (Swatch Bharath)		~	plantary brands much be information
13	Conduction of awareness programmes for environmental monitoring and Ecosystem maintenance.		1	work to conducted more autoremous programmental month

Regd. Office Address: H. No: 2-15/1, Grandhalayam Street, Vijeswaram-534302, A.P. India. Contact: 08813-285123/ 9494285123, rekhapali.rest@gmail.com, www.restsolutions.org

ENVIRONMENTAL AUDIT CHECK LIST



-	Eco Audit with respect to th	e Level o	f status		
S. No	Requirements	Level of Status			
 2, 10		Good	Satisfactory	Need improvement	
14	Conduction of outreach programmes for dissemination of natural resources and environmental pollution	1	~	hear internet	
15	Implementation of composting pits, recycling of kitchen wastes collected from Hostels and other places	-	10-E-1	Noch to transvoust	
16	Implementation of rain harvesting system, maintenance of natural resources in the campus		~	used to impaire	
17	Waste disposal facility and functioning status in campus, hostels and other buildings	-	-	even burning	
18	Role of Environment Monitoring System in ensuring green campus including social issues.	-	100	well to imposed	
19	Students projects offered towards environmental science and management.	25	-	need to imposed need to imposed solicitudary	
20	Overall rating for college campus with neatness upon Environmental impact analysis.	3	~	Satisfactory	

21 10 12

Signature of Eco Auditing Chairman

to here!

Signature of Eco Auditing Auditor

Rekhapalli Environmental Solutions & Technologies Private Limited Regd. Office Address: H. No: 2-15/1, Grandhalayam Street, Vijeswaram-534302, A.P. India. Contact: 08813-285123/ 9494285123, rekhapalit.rest@gmail.com, www.restsolutions.org

Green Audit Checklist

Audit	or name	1	Audit Date	e nu	2021	-11
	noitesin	V-satish.		a		
2010/2	& Address	Dodi Individue of Engineering & Technology NH-16, Anakatolk, Visakhasatram. 99	639811	1, 99	6369	444
Purp	X6:	To ensure that the college campus is greenish in terms of planting lawns in the campus and to reduce environmental pollution, pre- recycling of water, disposal of sewage and waste materials, blod the campus are being implemented effectively by the college	DEL MENDE	0.008644	Sec. 19 1 2	1.12.11
Pr	ocedure	PROCEDURE	Res	sponsi	bility	
The local division of	al plan	Description Each year a plan for the green campus audit is prepared by	Managem	10000000000000	and.	
		management. This plan serves to ensure that the entire environmental management system is implemented to ensure green campus.	B			10.00
Audit		Based on the checklists, the audit is carried out in the form of observations of green campus,	Audit team			
Follow-up		Corrective action has to be taken and implemented within the prescribed duration.	Green car	npus C	aordin	ator
Reporting		Submission of corrective action in the form of report in association with Eco club or any other clubs including NCC, NSS bodies and Social Service League of the Institute.	n campus ronmental finator			
		Green Audit Implementation Check list	Cost of the	4100.		
5. NO	12.2	Requirements	-	Conf	ormity	
10	and the second	67		Y	N	N/
1 2	Have interr	al Green compute audit procedures been developed and implement	nted?	1	a Cal	
2	developme	ronmental aspects identified and evaluated for planned nts, or new or modified activities?	Har Alexa	1	122	
3	carried out		-Service and	V	14.3	
4	Climate Cha	idian Biodiversity Act at per the Ministry of Environment, Fo ange, New Delhi	rests and	~		
5		owing environmental aspects considered in sufficient detail?				
		vater effluent treatment plant management and recycling of wastes water	-	1	~	
		resource usage		194	~	
		ous and toxic material disposal		1	1000	160
	5,5, Recycle	d water use for irrigation system		5	100	157
		er use in the college		~	100	155
	5.7 Recycle	d and RO water physic-chemical properties analyzed		F	15.00	1000



GREEN AUDIT CHECKLIST

S. No	Requirements	1112.14	Laural 0	f Status
0000000	wedne synerats	Good	Satisfactory	Need improvement
1	Waste water treatment facility to avoid waste water storage in the campus to minimize the disease spread to students			thacks no
2	Solid waste management facility in the campus to reduce bad odor and smell and also to reduce disease incidence to students.			own owning
3	Renewable energy utilization (Solar energy implementation schemes) for effective campus maintenance			only used in main gate
34	Sufficient number of trees, shrubs, herbs and lawns to ensure green campus facility to students and also to reduce environmental pollution	6		plambtion da
5	Maintenance of plantations in the campus and steps taken during summer season to maintain plants	1		web improve sprinkler system
6	Water facility in the campus and steps taken for water scarcity during summer season	1		hainty dependent
7	Implementation and practice of energy audit and hygiene audit in the campus	2	~	the bysiene audit
8	Number of trees, number animals including bird and establishment of any aquarium in the campus.		/	present only tree
9	Whether plants are tagged properly with their common name and Botanical name for students	/	-	need to improve to all the pice
10	Practice of water recycling process and Frequency of watering for plantations (Record maintenance	1		required record
,11	Functioning of Eco clubs and other clubs / Cells / Forums / Units to ensure green campus through students		~	Required the form of the clube to the dutes for students
12	Implementation of Government schemes (Swatch Bharath) and conduction of awareness programmes for green campus		~	aneed to impound a warmings projection For statem coorders
13	Conduction of outreach programmes for dissemination of green campus motto.		~	used to more the accounts of the Green complex mol
14	Implementation of advanced methods for watering plantations (Trip and sprinkler irrigation methods)	-	-	Three is no hypoterm
15	Implementation of rain harvesting system, use of biofertilizers, organic as well as green manures	1	1	mand to improve

Rekhapalli Environmental Solutions & Technologies Private Limited Regd. Office Address: H. No: 2-15/1, Grandhalayam Street, Vijjeswaram-534302, A.P. India. Contact: 08813-285123/ 9494285123, rekhapall.rest@gmail.com, www.restsolutions.org

1



GREEN AUDIT CHECKLIST



S. No	Eco Audit with respect to th	d LEAGS O	Land a	f Status
a, ng	Réquirements	-	and the second se	Internet immerate
		Good	Satisfactory	Audeb.
16	Signing of MoU with Government and Non-	-	~	Not noutoineab
17	Governmental Organizations to ensure green campus Presence of (a) forest ecosystem (b) grassland ecosystem		~	week improve . the light economiestern
18	(c) desert ecosystem (d) aquatic ecosystem in college Role of College management in Natural resources maintenance and wildlife protection act implementation		~	Not applicant
19	Role of Erwironment Monitoring System in ensuring green campus including social issues.		1	week to improve
20	Overall rating for Green campus	-	1	Satisfacturey

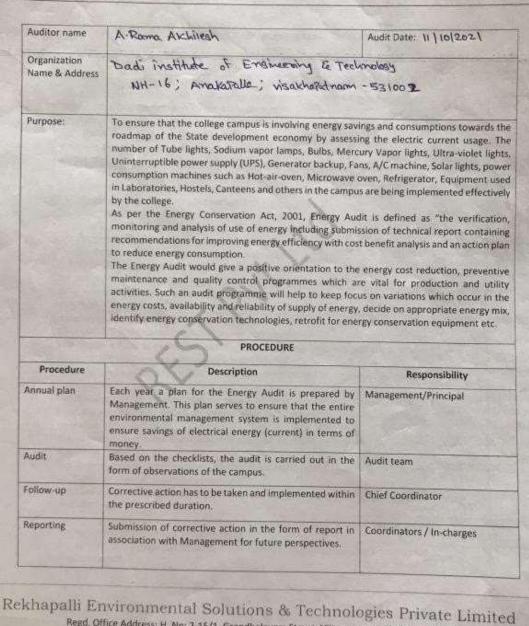
12/0/91 Signature of Green Auditing Chairman

Signature of Green Auditing Auditor

Rekhapalli Environmental Solutions & Technologies Private Limited Regd. Office Address: H. No: 2-15/1, Grandhalayam Street, Vijeswaram-534302, A.P. India. Contact: 08813 285123/9494285123, tekhapall.test@gmail.com, www.restsolutions.org

Energy Audit checklist

ENERGY AUDIT CHECKLIST



Regd. Office Address: H. No: 2-15/1, Grandhalayam Street, Vijjeswaram-534302, A.P. India. Contact: 08813-285123/ 9494285123, reknapalli.rest@gmail.com, www.restsolutions.org



ENERGY AUDIT CHECKLIST

	Energy Audit Implementation Check list			3101
S. No-	Requirements	Conf	ormit	5
		Y	N	N//
1	Have internal Electrical Energy Audit procedures been developed and implemented?	~		
2	Have any steps taken for savings of energy by means of controlling number of lights and fans ON/OFF mechanisms by the Management?	~		
3	Whether ordinary tube lights, sodium vapor lights and sodium vapor lights are replaced with LED bulbs in all the places in the campus?	~		
4	Whether power consumption is being controlled by means of creating awareness among the stakeholders such as students, teachers, and etc.	~		0
5	Are the following energy conservation aspects considered in sufficient detail?			
	 S.1. Number of Uninterruptible power supply (UPS) used : 19 ; gatterie: 2.96 S.2. Number of Solar systems used for lighting : 06 S.3. Usage Solar systems used in boiling water in hostels S.4. Number of Power generators installed : 01 S.5. Automatic sprinkler system used for irrigation purpose S.6. RO water use in the college and its current supply S.7. Ultra-violet lights and any other harmful lights used S.8. Attempt in reducing the energy expense and carbon footprint 	11 1 1	1 2 2	N/A
6	Have responsibilities been assigned for maintenance of Electrical items and gadgets for long run?	~		
7	Have programmes for the achievement of prescribed financial outlay for current bill for each building in the campus towards power consumptions?	V		
8	Any display is made to switch ON / switch OFF in the college to create awareness among students and teachers towards power consumptions?	V		
• 9	Are objectives and targets specific, measurable, concrete and understandable in power consumptions?		V	
10	Has the organization ensured that personnel performing environmental specific tasks have the required knowledge on energy audit (e.g., education, training experience, workshop, camp and etc.)?	V		
. 11	Are objectives and targets documented towards energy audit periodically and any Register is made?	~		
	Has a Management Representative, Electrical Engineer, Staff in charge been assigned for energy savings on power consumptions?	V		
- State	Have the roles, responsibilities, and authorities for the Management Representative been defined?		~	
	Are the required resources (e.g. personnel, technology, finance) for implementation of energy savings provided by Management?	~		
	Are all electrical equipment towards power consumptions appropriately maintained and calibrated?	V		

Rekhapalli Environmental Solutions & Technologies Private Limited

Regd. Office Address: H. No: 2-15/1, Grandhalayam Street, Vijjeswaram-534302, A.P. India. Contact: 08813-285123/ 9494285123, rekhapall:rest@gmail.com, www.restsolutions.org

ENERGY AUDIT CHECKLIST



		Energy Audit Implementation Check list				
4	S. No Requirements			Conformity		
	10		Y	N	N/A	
	, 16	Any energy conservation technologies and retrofit for energy conservation equipment are being implemented?	~			
	• 17	Any analysis of energy flows for energy conservation in terms of the amount of energy input into the system without negatively affecting the output in Buildings in the College	V		-	
	18	Implications of alternative energy efficiency measures sufficient to satisfy the financial criteria of sophisticated investors	1		-	
	19	Identification of the most efficient and cost-effective Energy Conservation Opportunities (ECOs) or Measures (ECMs) taken by the management	~	4	1	

. No	Requirements		Level of Status			
		Good	Satisfactory	Need improvement		
1	Number of UPS, Solar system and Generator for power back up to alternative current supply facility in each building		~	meed to improve of the improvement of solar systems and		
2	Implementation and practice of energy audit, eco audit and hygiene audit in the campus	-	~	Hysiene audit is vie conjuctions, so sequired		
3	Functioning of Clubs / Cells / Forums / Units to ensure the safety precautions on current scared to students and teachers	E	-	required formalis of clubs/cells to everne the solety		
4	Implementation of advanced methods for watering plantations (Trip and sprinkler irrigation methods) and boiling water system on energy savings mode	-	-	roquired installates the sprinkles irris methods.		
5	Roles, responsibilities, and authorities for the Management Representative for energy savings and amount of money savings		~	Broat the MR B & Responsibilities to energies solvings & mp		
6	Use of Ultra-violet and Harmful lights without creating any awareness and safety precautions.		-	Not using any UV - Horeman 194		
7	Servicing and calibration of Electrical equipment items and gadgets for energy savings and power consumptions		-	Noquired calibration		
8	Signing of MoU with Government and Non- Governmental Organizations to ensure energy audit		~	NO, any MOU with Generational		
9	Cost-effective energy conservation measures is well taken.		. 2 .	up to 2 KNOP My		
10	Overall rating for Energy Audit		1	weed to improve		

Rekhapalli Environmental Solutions & Technologics Private Limited Regd. Office Address: H. No: 2-15/1, Grandhalayam Street, Vijjeswaram-534302, A.P. India. Contact: 08813-285123/9494285123, rekhapalli.rest@gmail.com. www.restsolutions.org

ENERGY AUDIT CHECKLIST



Assessment of Energy Audit:

Common types of Energy audits are distinguished below, although the actual tasks performed and level of effort may vary with the consultant providing services under these broad headings. The only way to ensure that a proposed audit will meet your specific needs is to spell out those requirements in a detailed scope of work. Generally, four levels of analysis can be outlined here:

 Level 0 – Benchmarking: This first analysis consists in a preliminary Whole Building Energy Use (WBEU) analysis based on the analysis of the historic utility use and costs and the comparison of the performances of the buildings to those of similar buildings. This benchmarking of the studied installation allows determining if further analysis is required;

Level I – Walk-through audit: Preliminary analysis made to assess building energy efficiency to identify not
only simple and low-cost improvements but also a list of energy conservation measures (ECMs, or energy
conservation opportunities, ECOs) to orient the future detailed audit. This inspection is based on visual
verifications, study of installed equipment and operating data and detailed analysis of recorded energy
consumption collected during the benchmarking phase;

 Level II – Detailed/General energy audit: Based on the results of the pre-audit, this type of energy audit consists in energy use survey in order to provide a comprehensive analysis of the studied installation, a more detailed analysis of the facility, a breakdown of the energy use and a first quantitative evaluation of the ECOs/ECMs selected to correct the defects or improve the existing installation. This level of analysis can involve advanced on site measurements and sophisticated computer-based simulation tools to evaluate precisely the selected energy retrofits;

 Level III – Investment-Grade audit: Detailed Analysis of Capital-Intensive Modifications focusing on potential costly ECOs requiring rigorous engineering study

12/10/21

Signature of Energy Auditing Chairman

Signature of Energy Auditing Auditor

Rekhapalli Environmental Solutions & Technologies Private Limited Regd. Office Address: H. No: 2-15/1, Grandhalayam Street, Vijjeswaram-534302, A.P. India. Contact: 08813-285123/ 9494285123, rekhapall.rest@gmail.com, www.restsolutions.org


8. PHOTO GALLERY

Main Building Aerial View


Main Building



Amenities & Buildings



Audit session



Green Belt





Students' awareness and interactive session by Dr Rekhapalli.





Students Participation





Our sincere thanks to the DIET Management, Principal, Vice Principal, Green Campus Coordinator, Staff and students for successful completion of "Green Campus Audit and assessment" to achieve towards "Green Campus Certification" award.

Report prepared By

Averao ..

(Dr Srinivasa Rao Rekhapalli)

Managing Director

REST Pvt Ltd

www.restsolutions.org





(Approved by A.I.C.T.E. & Permanently Affiliated to JNTUK)
NAAC Accredited Institute & Recognized under Section 2(f) & 12(B) of UGC Act An ISO 9001:2015, ISO 14001:2015 & ISO 45001:2018 Certified Institute.
NH-16, Anakapalle – 531002, Visakhapatnam, A.P.
Mobile: 9963981111, 9963694444, www.diet.edu.in, E-mail: info@diet.edu.in



Anakapalle,

Date: 26th August, 2022.

To The Principal, Dadi Institute of Engineering and Technology,Anakapalle, Visakhapatnam-531002, A.P.

Sub: Request for approval to conduct a event on distribution of "Eco-friendly Vinayaka idols" on the occasion of Vinyaka chaviti festival by NSS unit -reg.

Respected sir,

Diet NSS unit is propose to conduct the event of on the distribution of "Eco-friendly Vinayaka idols" on the occasion of Vinyaka chaviti festival on 29.08.2020 with student volunteers and staff members from NSS Unit.

We request you to kindly approve and permit us to conduct this event.

Thanking you sir

Engineering & Technology

Yours faithfully

32 Cumay

NSS Coordinator



DADI INSTITUTE OF ENGINEERING & TECHNOLOGY (Approved by A.I.C.T.E. & Permanently Affiliated to JNTUK) NAAC Accredited Institute & Recognized under Section 2(f) & 12(B) of UGC Act An ISO 9001:2015, ISO 14001:2015 & ISO 45001:2018 Certified Institute. NH-16, Anakapalle – 531002, Visakhapatnam, A.P. Mobile: 9963981111, 9963694444, www.diet.edu.in, E-mail: info@diet.edu.in



Anakapalle,

Date: 27th August, 2022.

CIRCULAR

This is to inform all the student and Teaching, Non Teaching and Technical Staff that, Diet NSS unit is going to Organize an event distribution of "Eco-friendly Vinayaka idols" on the occasion of Vinyaka chaviti festival" on 29.08.2022 with student volunteers and staff members from NSS Unit.

All are requested to participate in the event.

institute of Technology Engineering & 531 (.02 ANIARAPAL 1.10

ima

NSS Coordinator



(Approved by A.I.C.T.E. & Permanently Affiliated to JNTUK)
NAAC Accredited Institute & Recognized under Section 2(f) & 12(B) of UGC Act An ISO 9001:2015, ISO 14001:2015 & ISO 45001:2018 Certified Institute.
NH-16, Anakapalle – 531002, Visakhapatnam, A.P.
Mobile: 9963981111, 9963694444, www.diet.edu.in, E-mail: info@diet.edu.in



DADI INSTITUTE OF ENGINEERING AND TECHNOLOGY Approved by A.I.C.T.E ,New Delhi & Affiliated to JNTUK NH-16, Anakapalle-531002,Visakhapatnam



National Service Scheme (NSS) Dadi Institute of Engineering & Technology

NH-5, Anakapalle, Visakhapatnam-531002, A.P.

DIET NSS UNIT

We are crudely inverting you all to join the event A ACTIVITY TO DISTRIBUTE

VINAYAKA IDOLSS BY NSS UNIT

Date:29-08-2022 Location : Adopted villages

PROGRAMMING OFFICER DIET NSS UNIT



PRINCIPAL DIET



DADI INSTITUTE OF ENGINEERING & TECHNOLOGY (Approved by A.I.C.T.E. & Permanently Affiliated to JNTUK) NAAC Accredited Institute & Recognized under Section 2(f) & 12(B) of UGC Act An ISO 9001:2015, ISO 14001:2015 & ISO 45001:2018 Certified Institute. NH-16, Anakapalle – 531002, Visakhapatnam, A.P. Mobile: 9963981111, 9963694444, www.diet.edu.in, E-mail: info@diet.edu.in



A REPORT ON THE DISTRIBUTION OF LORD VINAYAKA IDOLS.

ANAKAPALLE, LOCAL SAMACHARAM; 30TH AUGUST 2022.

Like every year, this year also the local DIET management distributed lord vinayaka idols to the school children as well as to the local people in their adopted villages Akkireddypalem, and Maredupudi on the eve of Vinayaka Chaturdhi.

The diet management distributed these idols to local people with a view to create awareness and importance of using mud idols which are eco-friendly and would not cause any environment pollution. If colored idols are used for worship, they would cause a lot of water pollution after getting them immersed in the water bodies. So, considering the primary responsibility of everyone in protecting environment as far as possible, the diet management took an initiative in distributing these mud idols to some extent. In this distribution programme , the local sarpanch Suri Apparao, who participated and looked after entire programme done in a smooth manner. For this distribution programme, nearly 60 DIET student volunteers enthusiastically volunteered this entire programme and nearly 600 idols were distributed.

After this distribution programme, the college Principal Dr.Ch.Narasimham , HOD's of all departments and Faculty members appreciated the efforts of their college student volunteers.





(Approved by A.I.C.T.E. & Permanently Affiliated to JNTUK)
NAAC Accredited Institute & Recognized under Section 2(f) & 12(B) of UGC Act An ISO 9001:2015, ISO 14001:2015 & ISO 45001:2018 Certified Institute.
NH-16, Anakapalle – 531002, Visakhapatnam, A.P.
Mobile: 9963981111, 9963694444, www.diet.edu.in, E-mail: info@diet.edu.in



<image>

ARAY ANA IC WORKS Google Visakhapatnam, Andhra Pradesh, India P34C+F62, Akkireddypalem, Visakhapatnam, Andhra Pradesh 531019, India Lat 17.706133° Long 83.070448° 29/08/22 12:59 PM

GPS Map Camera





(Approved by A.I.C.T.E. & Permanently Affiliated to JNTUK) NAAC Accredited Institute & Recognized under Section 2(f) & 12(B) of UGC Act An ISO 9001:2015, ISO 14001:2015 & ISO 45001:2018 Certified Institute. NH-16, Anakapalle – 531002, Visakhapatnam, A.P.



Mobile: 9963981111, 9963694444, www.diet.edu.in, E-mail: info@diet.edu.in



STUDENTS AND STAFF INITIATION IN PROVIDING AWARENESS ON ECOFRIENDLY VIANAYA IDOLS AND DISTRIBUTING AT MPP SCHOOL, T.R.COLONY, ANAKAPALLE.



(Approved by A.I.C.T.E. & Permanently Affiliated to JNTUK)
NAAC Accredited Institute & Recognized under Section 2(f) & 12(B) of UGC Act An ISO 9001:2015, ISO 14001:2015 & ISO 45001:2018 Certified Institute.
NH-16, Anakapalle – 531002, Visakhapatnam, A.P.
Mobile: 9963981111, 9963694444, www.diet.edu.in, E-mail: info@diet.edu.in





NSS Students are distributing Eco-friendly idols to School Children and President

of village participated.

	LIST	OF PARTIC	IPANTS	
S.No	NAME	BRANCH	ROLL NUMBER	Signature
1	KALLA ANJALI	CIVIL	19U41A0101	K. Aniali.
2	KIDARI YUVARAJ	CIVIL	19U41A0102	K. Nuchar.
3	SURISETTY JYOTHSNA	CIVIL	19U41A0103	S. JuokhAng
4	GALLA DEEPTHI	EEE	19U41A0201	Beenth
5	KONATHALA VENKATESH	EEE	19U41A0202	K. Yenratuch
6	RAPETI JAYARAM	EEE	19U41A0203	R. Jayaram
7	ROTTA KURMA KAPOOR	EEE	19U41A0204	Rom ~ 'i
8	SINGAMPALLI VENKATA KALYANI	EEE	19U41A0205	Lalyani
9	THUMPALA AKSHAYA DEVI	EEE	19U41A0206	T.A. DW
10	VIYYAPU NOOKA RAJU	EEE	19U41A0207	Viyaupu
11	YATHIRAJYAM VENKATESWARA RAO	EEE	19U41A0208	y. Reco,
12	NAGULAPALLI VENKATA SAI TRINADH	EEE	19U41A0209	Lukole
13	PILLA SAI KONDAYYA	EEE	19U41A0210	p.S.K.
14	ADAPA DURGA PRASAD	ECE	19U41A0401	
15	BALIBOYINA RADHA	ECE	19U41A0402	Kaelho_
16	BASINA GOVARDHAN	ECE	19U41A0403	govadhan
17	BEEMARASETTY SREE SOWMYA	ECE	19U41A0404	Sounga
18	BODDEDA CHANDRA SEKHAR	ECE	19U41A0405	B Selsham,
19	DANDA SWARNA	ECE	19U41A0406	D. Swama
20	KANISETTY ROSHINI	ECE	19U41A0408	
21	KARRI CHANDINI	ECE	19U41A0409	chandhini
22	KARRI HANURATHAN	ECE	19U41A0410	K. Hanvall
23	KUMMARI ASHOK	ECE	19U41A0411	Debek
23	KOSURU GAYATRI DEVI	ECE	19U41A0412	Devi
24	MADDINENI MAHA TEJA GANESH	ECE	19U41A0413	teja
26	MALLA JHANSI	ECE	19U41A0414	M. Shansi.
26 27	MALLA MOHANA PRATHYUSHA	ECE	19U41A0415	Poathyuste.
	NARLA NIHARIKA	ECE	19U41A0417	Mularika
28	PALURI HARINI	ECE	19U41A0419	Flann
29	PAPPULA JYOSHNA	ECE	19U41A0420	- the
30	PAPPULA JYOSIIWA PATNANA MOHANA SRIJA	ECE	19U41A0421	grijar p
31	PATNANA MUHANA SIUSA	ECE	19U41A0422	p. Lavanya
32	PENTAKOTA LAVANYA			, U

34	PENTAKOTA LIKITH	ECE	19U41A0423	Lobbilla:
54	PERUMALLA SRAVANI PILAKA UGRA	ECE	19U41A0424	lingual
35	NARASIMHA BHARATH KUMAR	ECE	19U41A0425	kwar
36	PILLA SAI KUMAR	ECE	19U41A0426	- I
37	POLAKI DURGA PRASAD	ECE	19U41A0427	Hamar.
38	ULLI KOMALI	ECE	19U41A0428	Chip.p.
39	VILLURI SRAVYA SRI	ECE	19U41A0429	Molano -
40	VOODA MEGHANA	ECE	19U41A0430	
41	YENNETI SRI LAKSHMI	ECE	19U41A0430	1 i landa i
42	ADIREDDI KHYATHI	ECE	19U41A0431	Lakshinj
43	KARRI NEERAJ SHASHANK	ECE	19U41A0432	khyoth'i
44	KOTAKALA TULASI	ECE	19U41A0433	Shashahk
45	PEYYALA VIDYA	ECE	19U41A0434	Tulas'
46	SALAPU GIRISH KUMAR	ECE	19U41A0435	
47	KONATHALA SWAROOP	ECE	19U41A0430	Zaumar.
48	SINGAMPALLI BHARATHI	ECE	19U41A0437	Swapocpo.
49	ADARI RAVI SHANKAR	CSE	19U41A0501	Shorath'
50	ALA VENKATA SOUMYA	CSE	19U41A0502	A Row!
51	ANNAPUREDDY SAMARA SIMHA REDDY	CSE	19U41A0503	leader,
52	PETRUM HARSHA VARDHAN	CSE	19U41A0504	randhon
53	BODDEDA REECHA	CSE	19U41A0506	the line i
54	CHANDANA DURGA PRASAD	CSE	19U41A0507	Prasad,
55	CHATTI LAKSHMI PRIYANKA	CSE	19U41A0508	c Nolya
56	CHAVA SAJ RESHMA	CSE	19U41A0509	Reshrew
57	CHINTALAPUDI VARAHA VENKATA ADITYA LAHAR	CSE	19U41A0510	Lahar!
58	DABBIRU SAI KIRAN	CSE	19U41A0511	kiran
59	DADI BALASREE BHARGAVI	CSE	19U41A0512	R. Bhargari
60	DADI ROSHINI	CSE	19U41A0513	Lochint
61	DADI THANUSHA	CSE	19U41A0514	Themse,
62	DONKA GANGA BHAVANI	CSE	19U41A0515	
63	DUKKA RAJSEKHAR REDDY	CSE	19U41A0516	Reddy.
64	GATTEM YUKTHA MUKHI	CSE	19U41A0518	Muss.
65	GEDELA BHAVANA RESHMA	CSE	19U41A0519	a Bharangen.

66	GONNABATHULA PAVAN SAI	CSE	19U41A0520	Paran Sai
67 *	GUDIPATI SRILASYA	CSE	19U41A0521	'
68	GUTTHIKONDA LOKESH	CSE	19U41A0522	Lokesh
69	JAYANTHI SAI BHARGAVI	CSE	19U41A0523	13
70	JYOTHULA PREETHI PRASUNA	CSE	19U41A0524	Jourge -
71	KADIMI LIKHITHA SAI	CSE	19U41A0525	/ 0
72	KALAGA PRIYA	CSE	19U41A0526	Priye.
73	KALLA SHYAM KUMAR	CSE	19U41A0527	Shian
74	KANDIKUPPA ANJANA LOKESH	CSE	19U41A0528	Anicina
75	KANDREGULA YOGITHA	CSE	19U41A0529	yogita
76	KANISETTI MEGHANA	CSE	19U41A0530	210 gètha.
77	KARANAM SOMESWARI	CSE	19U41A0531	Rebaly
78	KARANAM VISHAL	CSE	19U41A0532	Vishal
79	KARRI DIVYA	CSE	19U41A0533	Divea
80	KARRI VARUN KUMAR	CSE	19U41A0534	GRI-
81	KATTAMURI SATYAVATHI	CSE	19U41A0535	Bathyaspiti's
82	KATTAMURI VSN SAILAJA	CSE	19U41A0536 °	per percent of
83	KOLLI SATISH	CSE	19U41A0537	Satish
84	KOGANTI JAI VENKATA PRAKASH	CSE	19U41A0538	Venketingas
85	KOLASANI LOKESH	CSE	< 19U41A0539	e
86	KOLLI VENNELA	CSE	19U41A0540	Jennela //
87	KONA PRASANTH	CSE	19U41A0541	
88	KONATHALA JASWANTH ADITYA	CSE	19U41A0542	Jardementh p
89	KONATHALA LOHITHA	CSE	19U41A0543	
90	KONATHALA MOUNIKA	CSE	19U41A0544	Mocinika
91	KOPPAKA SRI GANESH	CSE	19U41A0545	
92	KOTTAPU BHANU PRAKASH	CSE	19U41A0546	Flann
93	KURMADASU SUPRIYA	CSE	19U41A0547	C
94	MÁDAGALA NAVEEN	CSE	19U41A0548	Navcen,
95	MALLA YOGITHA	CSE	19U41A0549	
96	MARADAPA BHARGAVI	CSE	19U41A0550	
97	MOHAMMED ADIL RAZA QUADRI	CSE	19U41A0551	Fraza -
98	VISWANADHAPALLI SHALEM	CSE	19U41A0552	
99	MUDDA SAI CHANDRA	CSE	19U41A0553	clound roll
100	MUDDADA RAMYA	CSE	19U41A0554	

101 .	NAKKA AKHILA SAI	CSE	19U41A0555	
102	NAMA JOSHUA PRUDHVI Raju	CSE	19U41A0556	Sachus Fourthan
103	NECHUVALA SANTHI Kiran	CSE	19U41A0557	San the Erran
104	NEELAPU LIVI ADITYA REDDY	CSE	19U41A0558	delittan, Reddy
105	SARIDI SOWMYA	CSE	19U41A0559	Sowde
106	TANKALA AMRUTHA SAI	CSE	19U41A0560	And
107	ARI HEYSHNIKA	CSE	19U41A0561	Herthungka
108	DHAVALA KAMESHWARI SAI ROSHINI	CSE	19U41A0562	Roshini
109	NOTLA GOVINDA RAJU	CSE	19U41A0563	Gorind
110	PALAKA HARIKA	CSE	19U41A0564	Havika
111	PANDURI GAYATHRI	CSE	19U41A0565	
112	PASUMARKTHY PADMAVATHI	CSE	19U41A0566	gayertri Perdmerrathi
113	PERUMAKOVELA SOWMYA	CSE	19U41A0567	Perminakoska
114	POLIMERA HYNDHAVI SAI SANTHOSHI	CSE	19U41A0569	Senthospini
115	R NARSHIMA NAIDU	CSE	19U41A0570	Naine -
116	RAYI SARATH KUMAR	CSE	19U41A0571	80.00
117	RONGALI DHANASRI	CSE	19U41A0572	Serverth Kriman
118	SADHANALA DURGA SANDEEP	CSE	19U41A0573	Sull.
119	SADHANALA RAMA LASYA DEVI	CSE	19U41A0574	Roussa Qa?
120	SARIPALLI YOGAMOUNIKA	CSE	19U41A0576	MOUNKA
121	SARVASUDDI RAVALI	CSE	19U41A0577	
122	SHEIK FATHIMA	CSE	19U41A0578	feithung
123	SIRIMISETTY REKHA	CSE	19U41A0579	REKHØ
124	SUNDARAPU KIRAN KUMARI	CSE	19U41A0580	E. L. L
125	SURISETTI DINESH	CSE	19U41A0581	Subsparline Runa
126	TABASSUM	CSE	19U41A0582	Charles
127	MOLLETI HANEESHA	CSE	19U41A0583	Muland
128	TARRA YASHODA	CSE	19U41A0584	
129	TENTU TARAKESH NAIDU	CSE	19U41A0585	
130	THUMMA RAVINDRANATH TAGORE	CSE	19U41A0586	Rno
131	TIRUMALARAJU SAI SUREKHA	CSE	19U41A0587	Radurum?
132	UGGINA BHAVANI	CSE	19U41A0588	RIC

133	VANTAKU SWATHI			0
134	VEDHURI JASWANTH SAI	CSE	19U41A0589	Swathip
135	VEDULA KAMESWARL SAL	CSE	19U41A0590	
	LAKSHM	CSE	19U41A0591 <	S.D.
136	VEGI MOHAN	CSE	19U41A0592	
137	VELAGA KALYANI	CSE		Mohan
138	VELAGA TEJASRI MANASA	CSE	19U41A0593	Kalyani
139	VELPULA		19U41A0594	Manasa
140	KEEKIHI	CSE	19U41A0595	100
140	VELPULA VINAYA KRUTHI	CSE	19U41A0596	Vijaya
141	VUJJI SRUJANA	CSE	19U41A0597	Kruthi
142	YALAMANCHILI			Sum
143	MANIKANTA	CSE	19U41A0599	Mendentry
144	YEGIREDDY JAGADEESH	CSE	19U41A05A0	
	YELLAPU MEGHAN	CSE	19U41A05A1	Jaight
145	YERRAMSETTI NAGA MANI	CSE		
146	DIVIN	CSE	19U41A05A2	Marin
146	DWARAPUDI KUSWANTH SIVA	CSE	19U41A05A3	
147	GUDURU DHARANI SAI		19041A03A3	kusharth.
14/	JANAKI RAMARAJU	CSE	19U41A05A4	
148	K. RAKESH	CSE		Kamanain
149	MALLA MOUNIKA	CSE	19U41A05A5	
150	MATTURTHI PRASUNA	CSE	19U41A05A7	Maria
151	SARIDI SOWMYA	CSE	19U41A05A8	8 Freingen
152	TANKALA AMRUTHA SAI		19U41A0559	
153	ARI HEYSHNIKA	CSE	19U41A056	
		CSE	19U41A056	1 Heyshnika
154	DHAVALA KAMESHWARI SAI ROSHINI	CSE	19U41A056	MO
155	NOTLA GOVINDA RAJU			1923
156	PALAKA HARIKA	CSE	19U41A056	
157		CSE	19U41A056	54 noriles
157	PANDURI GAYATHRI	CSE	19U41A056	55 10112
158	PASUMARKTHY PADMAVATHI	CSE		1 Julio i
		CSE	19U41A050	66 P. padmarathi
159	PERUMAKOVELA SOWMYA	CSE	19U41A05	
1(0	POLIMERA HYNDHAVI SAI		19041A05	67 Sampa.
160	SANTHOSHI	CSE	19U41A05	
161	R NARSHIMA NAIDU			
162		CSE	19U41A05	70
163	RAYI SARATH KUMAR	CSE	19U41A05	71 Di Mandar
105	RONGALI DHANASRI	CSE		minul
164	SADHANALA DURGA	COD		
	SANDEEP	CSE	19U41A05	573 Sandurp

Bund New Works	DI INSTITUTE OF ENGINEERING & TECHNOLOGY (Approved by A.I.C.T.E. & Permanently Affiliated to JNTUK) NAAC Accredited Institute & Recognized under Section 2(f) & 12(B) of UGC Act An ISO 9001:2015, ISO 14001:2015 & ISO 45001:2018 Certified Institute. NH-16, Anakapalle – 531002, Visakhapatnam, A.P.
	Mobile: 9963981111, 9963694444, <u>www.diet.edu.in</u> , E-mail: <u>info@diet.edu.in</u>
	NATIONAL SERVICE SCHEME
	FEEDBACK FORM
Na	me of the NSS Activity: E.Co. friendly vinataka idol 5. Date: 16/09/2027.
Name of the st	udent: <u>P. Poosna Janesh</u> Year: <u>III</u> Branch: <u>EEE</u>
	Branch: <u>Cor</u>
	\sim
1) Are the	students satisfied with the activity? Yes/ No
Comme Comme	nts: <u>Ves Jour solisified</u>
2.)Would you l	ike to offer same activities in the future? Yes/ No
	nts: Yes Day dire to intrested in future also
	방법 위험 관계적 방법 이 것 같은 것
	feel that all activities were conducted in a safe manner? Yes / No
Comme	nts: <u>Ves 5 feel Events are conducted in sofe monnes</u>
4.) Are you	satisfied with the NSS unit motivation towards NSS activities? Yes/No
Comments:	VCS Jane Satisified
5.)Any suggesti	ons?
, ,	provide and conduct more Events in future all
and a second	
	0
	P. Pusner, Guilt

